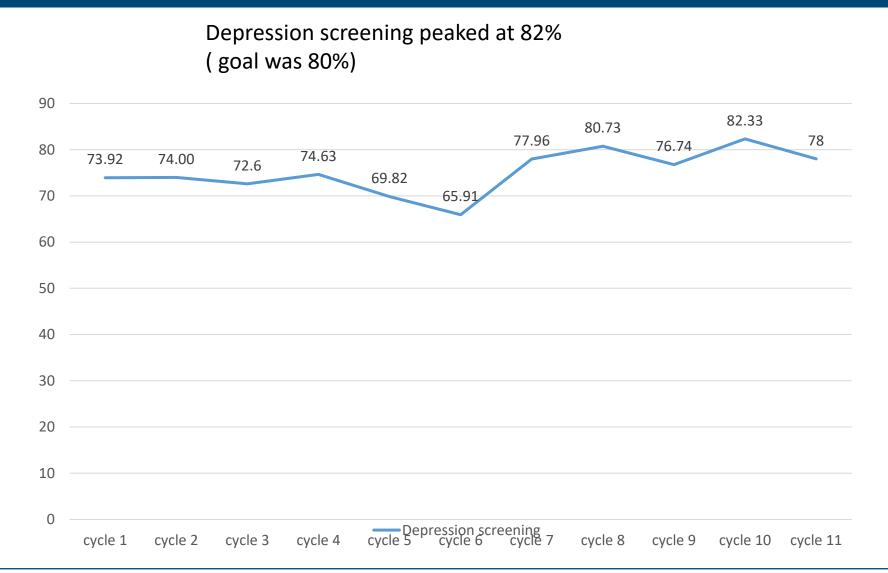
# Highlights of QIDA and Next Steps

Dr. Ramkumar

And

Laura Brandon Berry

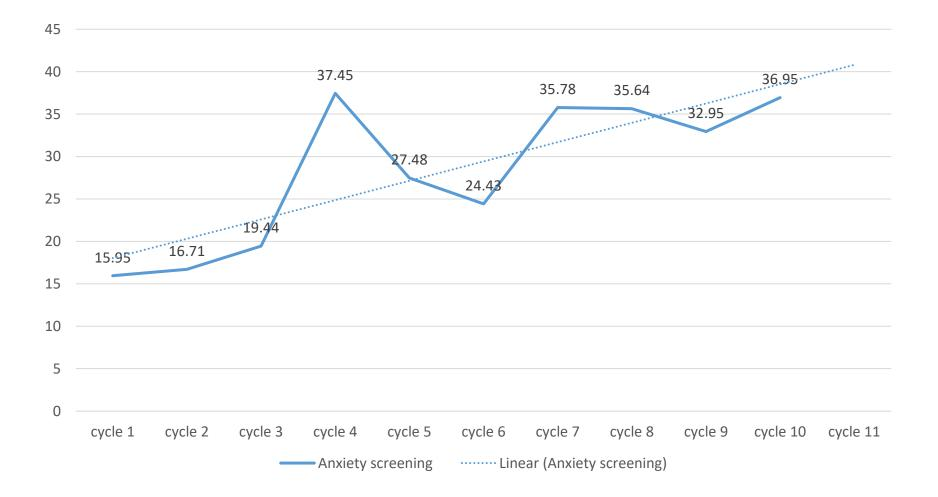
#### **Depression screening**



South carolina department of health and human services Healthy Connections

#### **Anxiety screening**

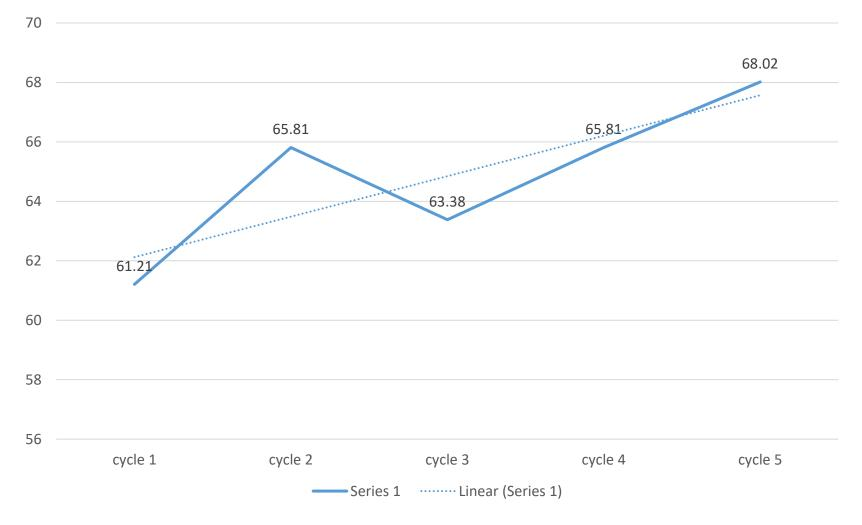
Anxiety screening has increased from 15% to 37%





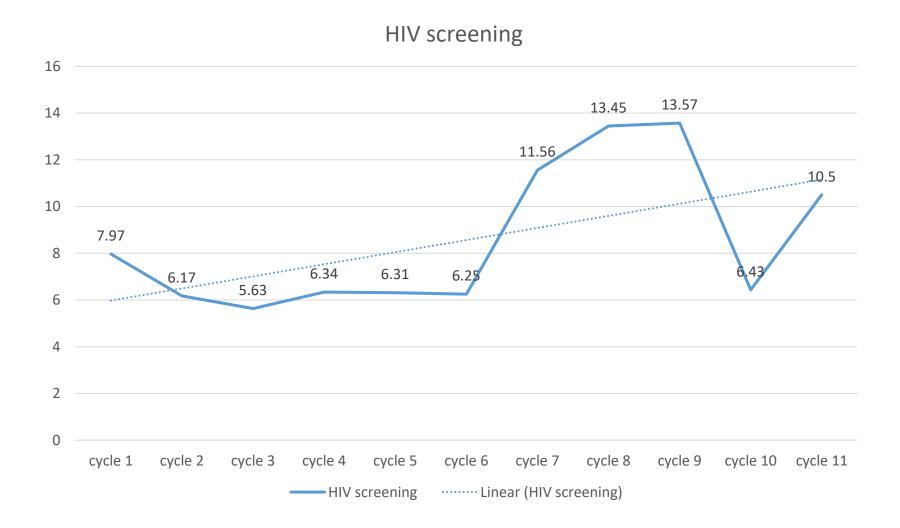
## **Suicide screening**

Suicide screening has increased from 61% to 82%





## **HIV Screening**





#### QIDA data 2020

- Substance abuse "screening" has increased from 55% to 82%
- GC/Chlamydia screening & HPV vaccine has remained stagnant
- BMI over 85<sup>th</sup> percentile peaked at 40%



#### Asthma data

- Device use education went from 50% to 68%
- Trigger education went from 46% to a peak of 66%
- ED visits for asthma went down from 12% to 6%



## QIDA 2021

- 2020 measures will be continued through August 2021
- New measures will be announced at the summer LC
- Cycle algorithm for 2021, = 12 + (# of month 1)
  Example:
  - April 2021 = 12 + (4-1) = 15



## **Next Steps**

- Please sign up for a site visit Link is in the chat and will be emailed to you today
- Lead Clinicians it is our "hard ask" that you peer review another groups site visit this spring, we will send out the schedule mid February so you can make your selection.
- Please return your next steps email ASAP \*\*there will be prize\*\*

