

Healthy Connections Prime Monthly Enrollment Dashboards

2017 January – December

Table of Contents

Glossary of Key Terms	3
January 2017	5
February 2017	10
March 2017	15
April 2017	20
May 2017	25
June 2017	30
July 2017	35
August 2017	40
September 2017	45
October 2017	50
November 2017	55
December 2017	60



Glossary of Key Terms



Glossary of Key Terms

- Active Enrollment: Members with active coverage under Healthy Connections Prime. This does not include individuals who are enrolled but whose coverage has not started yet.
- **Cancellation:** A request by an individual to be removed from the program **before** the coverage effective date. For example: An individual has been passively enrolled into a Medicare-Medicaid Plan but they ask to leave the program before the coverage effective date. This request will delete the enrollment from all enrollment systems. This would be considered a cancellation.
- **Community:** At home or in a community-based setting, such as a Community Residential Care Facility (CRCF). Not in a nursing facility.
- Community Residential Care Facility (CRCF): CRCFs offer room and board and, unlike boarding homes, provide a degree of personal care for a period in excess of 24 consecutive hours for 2 or more persons, 18 years old or older.
- **Custodial Stay:** Member's stay in a nursing facility under an approved Medicaid Long Term Care Stay, and not for temporary rehabilitation.
- **Disenrollment:** A request by an individual to be removed from the program **after** the coverage effective date. For example: An individual has opted into a Medicare-Medicaid Plan but they ask to leave the program after the coverage effective date. This request will end the current enrollment coverage at the end of the month it is submitted. This would be considered a disenrollment.
- Home and Community Based Services (HCBS) Waiver: HCBS waivers provide services and supports for persons eligible for nursing home care stay longer in the community (home and community-based settings). Examples of such services and supports are: assistance getting dressed, home delivered meals, and wheelchair ramps. HCBS are offered through one of three waivers: Community Choices, HIV/AIDS, and Mechanical Ventilator Dependent. Plans may also offer these services to non-waiver participants based on medical need.

- Non-Custodial Stay: A member's stay in a nursing facility for temporary rehabilitation and not for long term care.
- **Opt-in Enrollment:** A request by an eligible individual to actively join a Medicare-Medicaid Plan.
- **Opt-out:** A request by an individual to affirmatively decline passive enrollment into the Healthy Connections Prime program. Once an individual has opted out, the State must document this and exclude him/her from future passive enrollment processing. There are three scenarios where opt-out requests can be received:
 - The individual opts-in or is passively enrolled, and then opts out before the enrollment effective date. The State must cancel the enrollment along with opting the individual out of the program.
 - The individual opts-in or is passively enrolled, and then opts out on or after the enrollment effective date. The State must disenroll the individual along with opting the individual out of the program.
 - An individual has not opted-in to the program and he/she has not been passively enrolled but he/she requests to opt-out. The State must opt the individual out of passive enrollment into the program.
- **Passive Enrollment:** An auto assignment into a Medicare-Medicaid Plan for an eligible individual who has not actively chosen to join the program. Please note that if an individual does not take action to end their coverage, their membership in the program will be considered voluntary.
- **Plan:** A Medicare-Medicaid Plan (MMP) that is offering coverage under Healthy Connections Prime.

For More Information

Please visit our website at http://www.scdhhs.gov/prime or call the SC Thrive Customer Service Center at (800) 726-8774, Monday-Friday, 8:30 a.m. – 5 p.m. TTY users call 711. This call is free.

January 2017



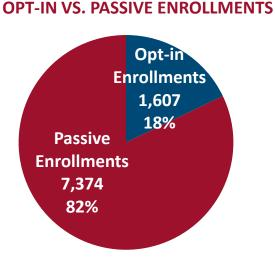
Healthy Connections

Jan Active Enrollments

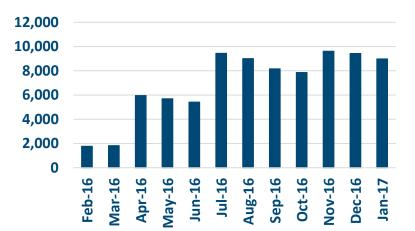
8,981

January 2017 Active Enrollments

Enrollment Breakdown by Source



TOTAL ENROLLMENT BY MONTH*



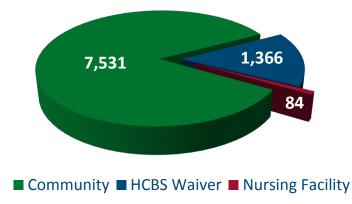
Nursing Facility Usage and Enrollee Demographics

Type of StayTotalNon-Custodial**30Custodial84Total114

NURSING FACILITY UTILIZATION

** Portions of this chart are self-reported MMP data.

ENROLLEE POPULATION BREAKDOWN



Dec Active Enrollments 9.434

> Monthly Enrollment Change -5%

Featured in AARP LTSS Publication Healthy Connections Prime was featured in a first-of-its-kind AARP research paper for Long-Term Services and Supports (LTSS) and family caregivers' needs. Researchers found managed care can advance person and family-centered care, leading to better overall care for members. Healthy Connections Prime was recognized for its requirements for Medicare-Medicaid Plans to engage in dementia-capable training and to identify family caregivers and assess their need for support. The full report and a report summary is located on the AARP Public Policy Institute website.

* Coverage for Wave 1 passive enrollees started on April 1, 2016 and coverage for Wave 2 passive enrollees started on July 1, 2016 Sources: SCDHHS Medicaid Management Information System, CMS Monthly Full Enrollment Data File (Updated January 2017)

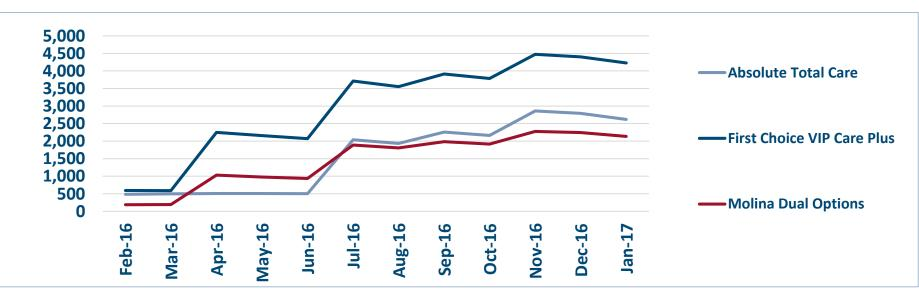
January 2017 Active Enrollments

Healthy Connections

ENROLLMENT PERCENTAGE BY PLAN ENROLLMENT SOURCE BY PLAN Total: 8,981 **Molina Dual Options** 2,136 1,832 Absolute 304 **Molina Dual** Total Options Care **First Choice VIP Care** 24% 784 3,442 4,226 29% **Plus First Choice VIP** Care **Absolute Total Care** 519 2,100 2,619 Plus 47% ■ Opt-in ■ Passive

Enrollment by Plan

Monthly Enrollment By Plan

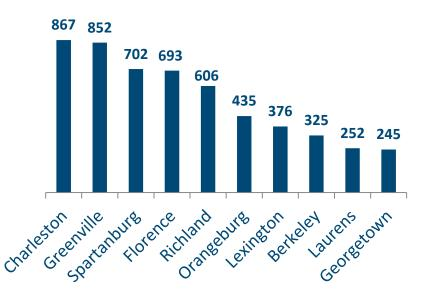


Healthy Connections Prime Active Enrollment

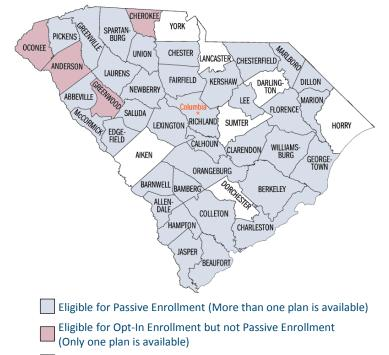
Country	Absolute Total	First Choice VIP Care	Maline Dual Outions	County Total
County	Care	Plus	Molina Dual Options	County Total
Abbeville	30	75	0	105
Aiken	0	0	0	0
Allendale	0	24	25	49
Anderson	0	212	0	212
Bamberg	18	28	31	77
Barnwell	16	30	25	71
Beaufort	92	96	0	188
Berkeley	160	165	0	325
Calhoun	16	13	23	52
Charleston	306	324	237	867
Cherokee	0	103	0	103
Chester	34	37	51	122
Chesterfield	75	70	62	207
Clarendon	82	91	1	174
Colleton	65	48	53	166
Darlington	0	0	0	0
Dillon	65	65	64	194
Dorchester	0	0	0	0
Edgefield	0	37	42	79
Fairfield	30	55	44	129
lorence	204	220	269	693
Georgetown	123	122	0	245
Greenville	214	329	309	852
Greenwood	0	10	0	10
Hampton	47	51	0	98
Horry	0	0	0	0
Jasper	34	25	0	59
Kershaw	33	87	85	205
Lancaster	0	0	0	0
Laurens	44	120	88	252
Lee	37	42	48	127
Lexington	67	155	154	376
McCormick	72	63	86	221
Marion	50	54	53	157
Marlboro	8	18	12	38
Newberry	19	47	43	109
Oconee	0	111	0	111
Orangeburg	214	221	0	435
Pickens	64	163	0	227
Richland	157	238	211	606
Saluda	13	24	21	58
Spartanburg	157	545	0	702
Sumter	0	0	0	0
Jnion	10	43	33	86
Williamsburg	63	65	66	194
ork	0	0	0	0
Total	2,619	4,226	2,136	8,981

Sources: SCDHHS Medicaid Management Information System, CMS Monthly Full Enrollment Data File (Updated January 2017)

TOP 10 COUNTIES BY ENROLLMENT



HEALTHY CONNECTIONS PRIME COUNTY PARTICIPATION

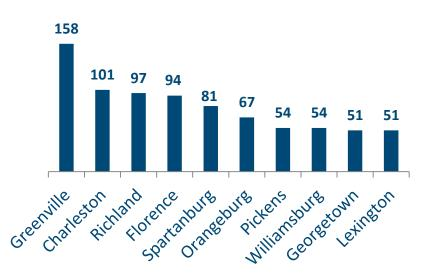


Healthy Connections Prime is not yet available

Healthy Connections Prime HCBS Waiver Enrollment

County	Absolute Total Care	First Choice VIP Care Plus	Molina Dual Options	County Total		
Abbeville	6	11	0	17		
Niken	0	0	0	0		
llendale	0	5	4	9		
Anderson	0	44	0	44		
Bamberg	6	4	6	16		
Barnwell	5	3	1	9		
Beaufort	7	8	0	15		
Berkeley	21	28	0	49		
Calhoun	5	0	3	8		
Charleston	25	42	34	101		
Cherokee	0	16	0	16		
Chester	10	8	10	28		
Chesterfield	0	7	6	13		
Clarendon	14	29	0	43		
Colleton	7	8	2	17		
Darlington	0	0	0	0		
Dillon	4	12	4	20		
Dorchester	0	0	0	0		
Edgefield	0	6	4	10		
airfield	8	13	7	28		
lorence	25	32	37	94		
Georgetown	29	22	0	51		
Greenville	56	51	51	158		
Greenwood	0	0	0	0		
lampton	6	3	0	9		
Horry	0	0	0	0		
asper	2	0	0	2		
Kershaw	4	10	14	28		
ancaster	0	0	0	0		
aurens	16	12	14	42		
.ee	5	6	7	18		
.exington	12	25	14	51		
Varion	15	14	15	44		
Varlboro	9	5	3	17		
McCormick	3	1	1	5		
Newberry	3	11	3	17		
Dconee	0	21	0	21		
Drangeburg	33	34	0	67		
Pickens	22	32	0	54		
Richland	29	40	28	97		
aluda	2	0	2	4		
partanburg	23	58	0	81		
Sumter	0	0	0	0		
Jnion	2	4	3	9		
Villiamsburg	20	17	17	54		
/ork	0	0	0	0		
Total	434	642	290	1,366		





HCBS WAIVER UTILIZATION


Waiver Service	Total
Community Choices	1,343
HIV/AIDS	21
Mechanical Ventilator Dependent	2
Total	1,366

Sources: SCDHHS Medicaid Management Information System, CMS Monthly Full Enrollment Data File (Updated January 2017)

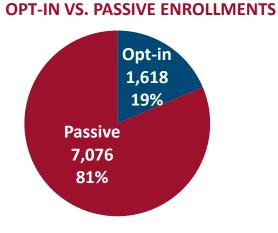
February 2017



February 2017 Active Enrollments

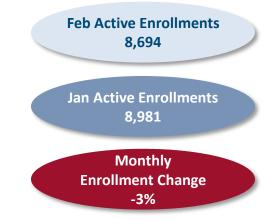


Enrollment Breakdown by Source



12,000 10,000 8,000 6.000 4,000 2,000 0 Jun-16 Oct-16 **Mar-16** Apr-16 May-16 Jul-16 Aug-16 Sep-16 Nov-16 Dec-16 Jan-17 Feb-17

TOTAL ENROLLMENT BY MONTH*

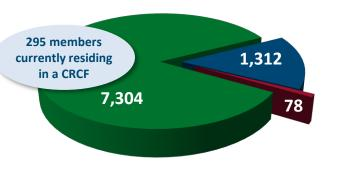


Nursing Facility Usage and Enrollee Demographics

Type of StayTotalNon-Custodial**59Custodial78Total137

NURSING FACILITY UTILIZATION

** Portions of this chart are self-reported MMP data.



ENROLLEE POPULATION BREAKDOWN

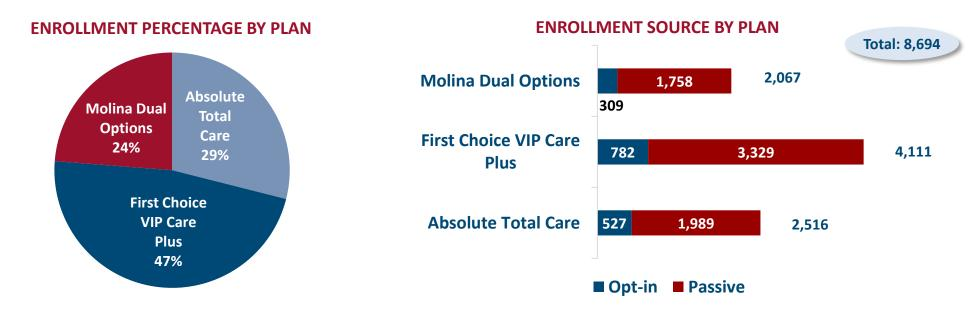
■ Community ■ HCBS Waiver ■ Nursing Facility



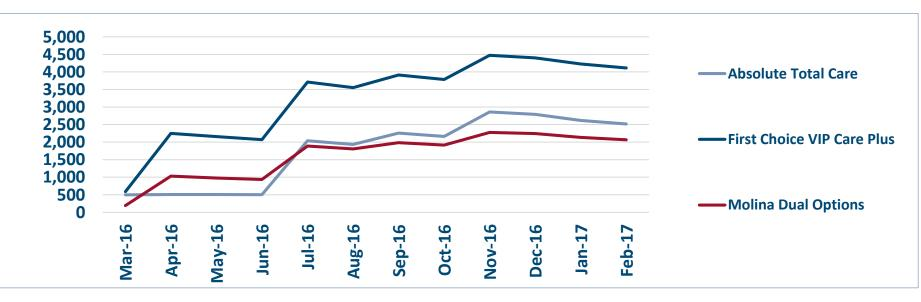
February 2017 Active Enrollments



Enrollment by Plan



Monthly Enrollment By Plan

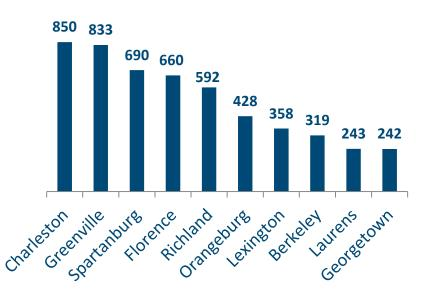


Healthy Connections Prime Active Enrollment

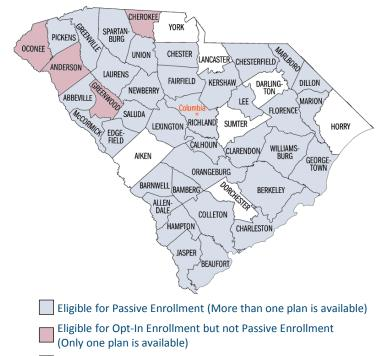
County	Absolute Total	First Choice VIP Care	Molina Dual Options	County Total
	Care	Plus		
Abbeville	29	75	0	104
Aiken	0	0	0	0
Allendale	0	23	21	44
Anderson	0	205	0	205
Bamberg	19	28	30	77
Barnwell	15	29	24	68
Beaufort	90	93	0	183
Berkeley	157	161	1	319
Calhoun	14	12	22	48
Charleston	295	318	237	850
Cherokee	0	102	0	102
Chester	31	32	51	114
Chesterfield	74	69	59	202
Clarendon	76	89	0	165
Colleton	64	42	49	155
Darlington	0	0	0	0
Dillon	62	62	61	185
Dorchester	0	0	0	0
Edgefield	0	33	42	75
Fairfield	29	54	44	127
Florence	191	209	260	660
Georgetown	123	119	0	242
Greenville	206	324	303	833
Greenwood	1	10	0	11
Hampton	44	51	0	95
Horry	0	0	0	0
Jasper	33	23	0	56
Kershaw	29	83	83	195
Lancaster	0	0	0	0
Laurens	42	118	83	243
Lee	35	38	46	119
Lexington	58	146	154	358
McCormick	69	59	80	208
Marion	45	51	51	147
Marlboro	7	18	11	36
Newberry	19	47	43	109
Oconee	0	111	0	111
Orangeburg	212	216	0	428
Pickens	60	158	0	218
Richland	155	233	204	592
Saluda	13	24	21	58
Spartanburg	151	539	0	690
Sumter	0	0	0	0
Union	9	42	28	79
Williamsburg	59	65	59	183
York	0	0	0	0
Total	2,516	4,111	2,067	8,694

Sources: SCDHHS Medicaid Management Information System, CMS Monthly Full Enrollment Data File (Updated February 2017)

TOP 10 COUNTIES BY ENROLLMENT



HEALTHY CONNECTIONS PRIME COUNTY PARTICIPATION

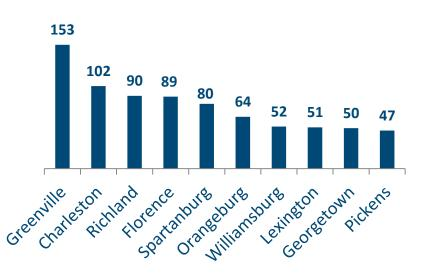


Healthy Connections Prime is not yet available

Healthy Connections Prime HCBS Waiver Enrollment

County	Absolute Total Care	First Choice VIP Care Plus	Molina Dual Options	County Total
Abbeville	6	12	0	18
Aiken	0	0	0	0
Allendale	0	5	5	10
Anderson	0	42	0	42
Bamberg	7	3	6	16
Barnwell	3	3	0	6
Beaufort	7	9	0	16
Berkeley	19	27	0	46
Calhoun	4		4	8
Charleston	26	41	35	102
Cherokee	0	16	0	16
Chester	8	7	9	24
Chesterfield	0	7	5	12
Clarendon	15	28	0	43
Colleton	6	7	1	14
Darlington	0	0	0	0
Dillon	4	12	3	19
Dorchester	0	0	0	0
Edgefield	0	4	4	8
Fairfield	8	13	8	29
Florence	23	33	33	89
Georgetown	30	20	0	50
Greenville	54	50	49	153
Greenwood	0	0	0	0
Hampton	6	4	0	10
Horry	0	0	0	0
lasper	4	0	0	4
Kershaw	3	10	14	27
Lancaster	0	0	0	0
Laurens	15	13	11	39
-ee	5	5	6	16
Lexington	9	25	17	51
Lexington Marion	13	11	17	38
Variboro	8	5	2	38 15
Viariboro McCormick	3	5	1	5
Newberry	3	1	5	19
Dconee	0	22	0	22
Oconee Orangeburg	32	32	0	64
Pickens	18	32 29	0	47
Richland	28	37	25 2	90
Saluda		F.C.	0	4 80
Spartanburg	24	56		
Sumter	0	0	0	0
Union	2	4	2	8
Williamsburg	18	18	16	52
York Total	0 413	0 622	0 277	0 1,312

CURRENT TOP 10 COUNTIES BY WAIVER ENROLLMENT



HCBS WAIVER UTILIZATION

Waiver Service	Total
Community Choices	1,292
HIV/AIDS	18
Mechanical Ventilator Dependent	2
Total	1,312

Sources: SCDHHS Medicaid Management Information System, CMS Monthly Full Enrollment Data File (Updated February 2017)

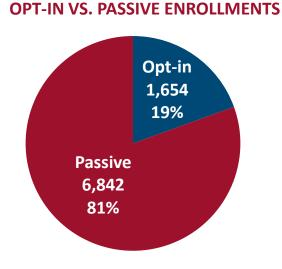
March 2017



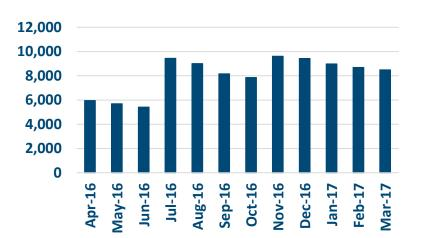
Healthy Connections


March 2017 Active Enrollments

Enrollment Breakdown by Source



TOTAL ENROLLMENT BY MONTH*





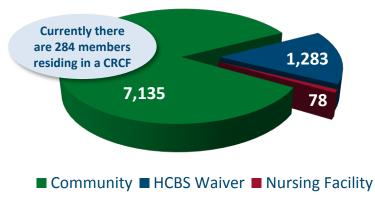
Nursing Facility Usage and Enrollee Demographics

Type of StayTotalNon-Custodial**71Custodial78Total149

NURSING FACILITY UTILIZATION

** Portions of this chart are self-reported MMP data.





Nursing Facility FAQs released!

We have just released FAQs for Nursing Facility providers that share more information on Healthy Connections Prime and Nursing facility interactions. You can find the FAQs on the <u>Provider Toolkit page</u> on our <u>website</u>.

* Coverage for Wave 1 passive enrollees started on April 1, 2016 and coverage for Wave 2 passive enrollees started on July 1, 2016 Sources: SCDHHS Medicaid Management Information System, CMS Monthly Full Enrollment Data File (Updated March 2017)

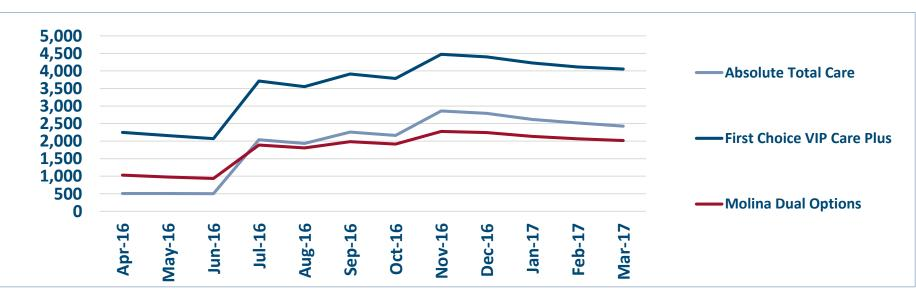
March 2017 Active Enrollments

Healthy Connections

ENROLLMENT PERCENTAGE BY PLAN ENROLLMENT SOURCE BY PLAN Total: 8,496 2,017 **Molina Dual Options** 1,704 Absolute 313 **Molina Dual** Total Options Care **First Choice VIP Care** 24% 809 28% 3,244 4,053 **Plus First Choice VIP** Care **Absolute Total Care** 532 1,894 2,426 Plus 48% ■ Opt-in ■ Passive

Enrollment by Plan

Monthly Enrollment By Plan



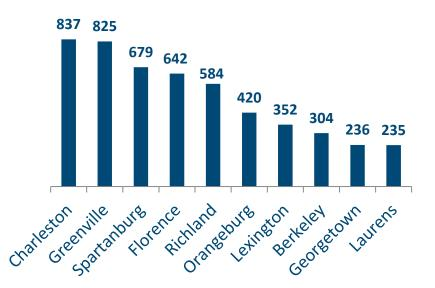
Sources: SCDHHS Medicaid Management Information System, CMS Monthly Full Enrollment Data File (Updated March 2017)

Healthy Connections Prime Active Enrollment

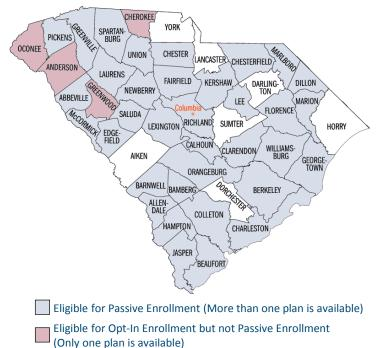
County	Absolute Total Care	First Choice VIP Care Plus	Molina Dual Options	County Total
Abbeville	29	71	0	100
Aiken	0	0	0	0
Allendale	0	23	20	43
Anderson	0	204	0	204
Bamberg	18	27	29	74
Barnwell	15	30	23	68
Beaufort	87	91	0	178
Berkeley	151	153	0	304
Calhoun	14	12	22	48
Charleston	288	314	235	837
Cherokee	0	101	0	101
Chester	31	30	48	109
Chesterfield	71	66	56	193
Clarendon	66	90	0	156
Colleton	61	42	47	150
Darlington	0	0	0	0
Dillon	61	61	61	183
Dorchester	0	0	1	1
Edgefield	0	30	39	69
Fairfield	28	53	44	125
Florence	185	203	254	642
Georgetown	118	118	0	236
Greenville	204	324	297	825
Greenwood	0	9	0	9
Hampton	43	51	0	94
Horry	0	0	0	0
Jasper	31	23	0	54
Kershaw	24	85	85	194
Lancaster	0	0	0	0
Laurens	41	115	79	235
Lee	34	35	44	113
Lexington	55	145	152	352
McCormick	66	57	78	201
Marion	41	49	47	137
Marlboro	7	18	10	35
Newberry	19	47	42	108
Oconee	0	108	0	108
Orangeburg	208	212	0	420
Pickens	58	156	0	214
Richland	149	235	200	584
Saluda	145	235	19	56
Saluua Spartanburg	13	533	0	679
Spartanburg Sumter	0	0	0	0
Sumter Union	8	43	27	78
Williamsburg York	56 0	65 0	58 0	179 0
TUIK	2,426	0	U	U

Sources: SCDHHS Medicaid Management Information System, CMS Monthly Full Enrollment Data File (Updated March 2017)

TOP 10 COUNTIES BY ENROLLMENT



HEALTHY CONNECTIONS PRIME COUNTY PARTICIPATION

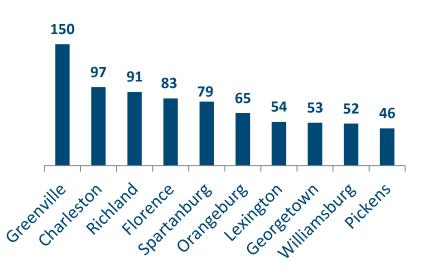


Healthy Connections Prime is not yet available

Healthy Connections Prime HCBS Waiver Enrollment

County	Absolute Total Care	First Choice VIP Care Plus	Molina Dual Options	County Total
Abbeville	7	11	0	18
Aiken	0	0	0	0
Allendale	0	5	5	10
Anderson	0	40	0	40
Bamberg	7	3	6	16
Barnwell	3	3	0	6
Beaufort	7	8	0	15
Berkeley	19	23	0	42
Calhoun	4	0	4	8
Charleston	25	39	33	97
Cherokee	0	13	0	13
Chester	8	6	9	23
Chesterfield	0	7	5	12
Clarendon	13	29	0	42
Colleton	7	7	2	16
Darlington	0	0	0	0
Dillon	3	12	3	18
Dorchester	0	0	1	1
Edgefield	0	3	4	7
Fairfield	7	13	8	28
Florence	22	30	31	83
Georgetown	31	22	0	53
Greenville	52	51	47	150
Greenwood	0	0	0	0
Hampton	5	5	0	10
Horry	0	0	0	0
Jasper	4	0	0	4
Kershaw	2	10	15	27
Lancaster	0	0	0	0
Laurens	13	11	9	33
Lee	6	4	6	16
Lexington	9	30	15	54
Marion	12	11	14	37
Marlboro	7	5	2	14
McCormick	3	1	1	5
Newberry	3	11	5	19
Oconee	0	22	0	22
Orangeburg	32	33	0	65
Pickens	17	29	0	46
Richland	28	39	24	91
Saluda	2	0	2	4
Spartanburg	22	57	0	79
Sumter	0	0	0	0
Union	1	4	2	7
Williamsburg	16	19	17	52
York	0	0	0	0
Total	397	616	270	1,283

CURRENT TOP 10 COUNTIES BY WAIVER ENROLLMENT



HCBS WAIVER UTILIZATION

Waiver Service	Total
Community Choices	1,263
HIV/AIDS	18
Mechanical Ventilator Dependent	2
Total	1,283

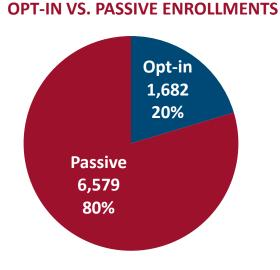
April 2017



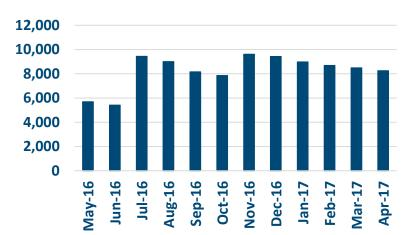



April 2017 Active Enrollments

Enrollment Breakdown by Source



TOTAL ENROLLMENT BY MONTH*



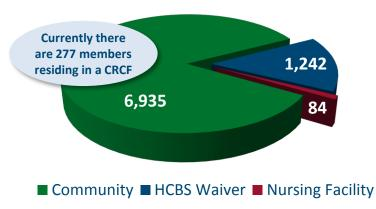


Nursing Facility Usage and Enrollee Demographics

Type of StayTotalNon-Custodial**73Custodial84Total157

NURSING FACILITY UTILIZATION

** Portions of this chart are self-reported MMP data.



ENROLLEE POPULATION BREAKDOWN

New Counties for Molina Dual Options!

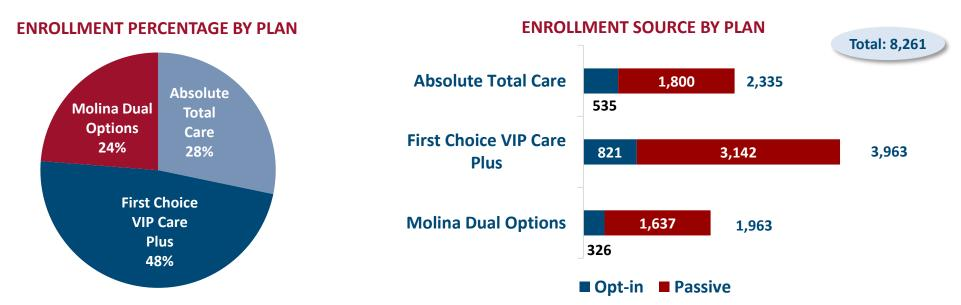
Molina Dual Options has been approved to offer services in several new counties- Abbeville, Hampton, Pickens and Spartanburg. They are currently one of the Medicare-Medicaid Plans available for enrollment in these counties.

* Coverage for Wave 1 passive enrollees started on April 1, 2016 and coverage for Wave 2 passive enrollees started on July 1, 2016 Sources: SCDHHS Medicaid Management Information System, CMS Monthly Full Enrollment Data File (Updated April 2017)

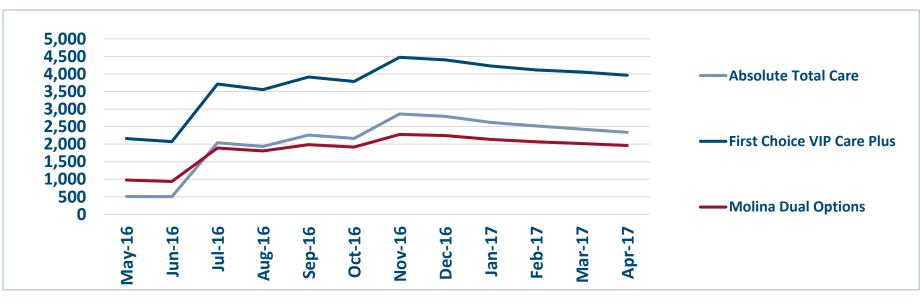
April 2017 Active Enrollments

Healthy Connections

Enrollment by Plan



Monthly Enrollment By Plan

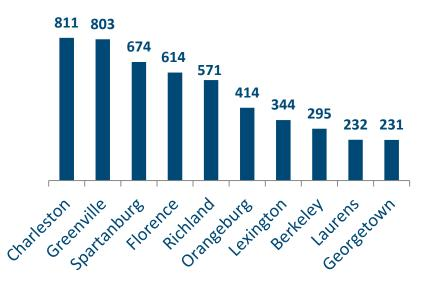


Healthy Connections Prime Active Enrollment

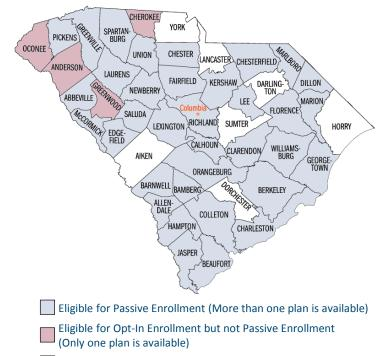
County	Absolute Total Care	First Choice VIP Care Plus	Molina Dual Options	County Total
Abbeville	28	66	0	94
Aiken	0	0	0	0
Allendale	0	22	18	40
Anderson	0	197	0	197
Bamberg	18	27	28	73
Barnwell	10	30	23	67
Beaufort	82	88	0	170
Berkeley	144	151	0	295
Calhoun	12	11	22	45
Charleston	279	305	227	811
Cherokee	0	100	0	100
Chester	29	28	48	105
Chesterfield	69	66	52	105
Clarendon	61	85	0	146
Colleton	60	40	47	146
Darlington	0	40	0	0
Dillon	58	57	59	174
Dorchester	0	0	0	0
Edgefield	0	28	35	63
Fairfield	26	51	42	119
	174	194		
Florence	114	194	246 0	614
Georgetown	-	-		231
Greenville	201	315	287	803
Greenwood	0	10	0	10
Hampton	44	50	0	94
Horry	0	0	-	0
Jasper	31	21	0	52
Kershaw	24	81	83	188
Lancaster	0	0	0	0
Laurens	39	113	80	232
Lee	28	34	43	105
Lexington	51	141	152	344
McCormick	64	56	77	197
Marion	39	49	47	135
Marlboro	6	19	10	35
Newberry	19	46	41	106
Oconee	0	108	0	108
Orangeburg	202	212	0	414
Pickens	60	153	0	213
Richland	147	226	198	571
Saluda	13	23	18	54
Spartanburg	139	535	0	674
Sumter	0	0	0	0
Union	8	44	24	76
Williamsburg	53	63	56	172
York	0	0	0	0
Total	2,335	3,963	1,963	8,261

Sources: SCDHHS Medicaid Management Information System, CMS Monthly Full Enrollment Data File (Updated April 2017)

TOP 10 COUNTIES BY ENROLLMENT



HEALTHY CONNECTIONS PRIME COUNTY PARTICIPATION

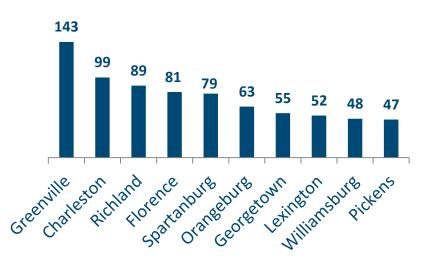


Healthy Connections Prime is not yet available

Healthy Connections Prime HCBS Waiver Enrollment

County	Absolute Total Care	First Choice VIP Care Plus	Molina Dual Options	County Total
Abbeville	7	10	0	17
Aiken	0	0	0	0
Allendale	0	5	5	10
Anderson	0	39	0	39
Bamberg	7	3	6	16
Barnwell	3	3	0	6
Beaufort	6	7	0	13
Berkeley	18	19	0	37
Calhoun	3	0	4	7
Charleston	28	37	34	99
Cherokee	0	14	0	14
Chester	8	6	9	23
Chesterfield	0	8	3	11
larendon	12	27	0	39
Colleton	6	7	1	14
Darlington	0	0	0	0
Dillon	3	11	3	17
Dorchester	0	0	0	0
dgefield	0	3	4	7
airfield	6	12	8	26
lorence	21	30	30	81
Georgetown	32	23	0	55
Greenville	48	49	46	143
Greenwood	0	0	0	0
lampton	5	5	0	10
lorry	0	0	0	0
asper	4	0	0	4
Gershaw	2	9	14	25
ancaster	0	0	0	0
aurens	13	11	9	33
ee	4	4	6	14
exington	7	28	17	52
Aarion	11	11	13	35
/arlboro	7	5	2	14
AcCormick	3	1	1	5
lewberry	3	1	4	18
Conee	0	21	0	21
	31	32	0	
)rangeburg				63
lickens	19	28	0	47
ichland	26	38	25	89
aluda	2	0	2	4
partanburg	20	59	0	79
umter	0	0	0	0
Jnion	1	4	2	7
Villiamsburg	15	18	15	48
′ork	0	0	0	0

CURRENT TOP 10 COUNTIES BY WAIVER ENROLLMENT



HCBS WAIVER UTILIZATION

Waiver Service	Total
Community Choices	1,221
HIV/AIDS	18
Mechanical Ventilator Dependent	3
Total	1,242

Sources: SCDHHS Medicaid Management Information System, CMS Monthly Full Enrollment Data File (Updated April 2017)

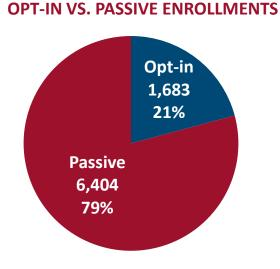
May 2017



Healthy Connections

May 2017 Active Enrollments

Enrollment Breakdown by Source




12,000 10,000 8,000 6,000 4,000 2,000 0 Jun-16 Sep-16 Oct-16 Nov-16 Dec-16 Jul-16 Jan-17 Feb-17 Mar-17 Apr-17 May-17 Aug-16

TOTAL ENROLLMENT BY MONTH*

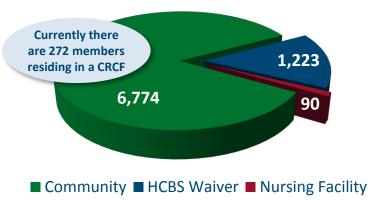
May Active Enrollments 8,087 Apr Active Enrollments 8,261 Monthly Enrollment Change

-2%

Nursing Facility Usage and Enrollee Demographics



** Portions of this chart are self-reported MMP data.



ENROLLEE POPULATION BREAKDOWN

New Counties for Molina Dual Options!


Absolute Total Care has been approved to offer services in two new counties- Allendale and Edgefield. They are currently one of the Medicare-Medicaid Plans available for enrollment in these counties.

* Coverage for Wave 1 passive enrollees started on April 1, 2016 and coverage for Wave 2 passive enrollees started on July 1, 2016 Sources: SCDHHS Medicaid Management Information System, CMS Monthly Full Enrollment Data File (Updated May 2017)

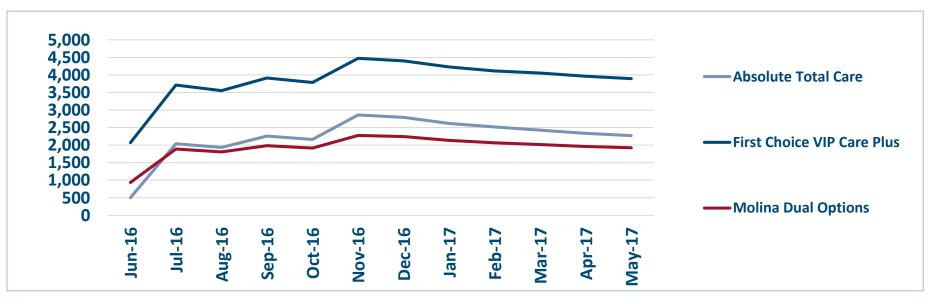
May 2017 Active Enrollments

Healthy Connections

Enrollment by Plan



Monthly Enrollment By Plan



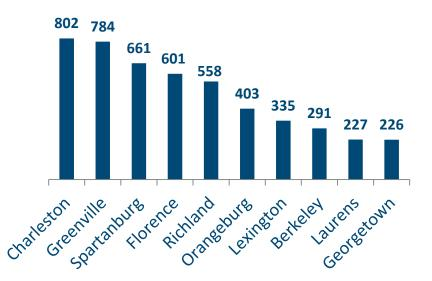
Sources: SCDHHS Medicaid Management Information System, CMS Monthly Full Enrollment Data File (Updated May 2017)

Healthy Connections Prime Active Enrollment

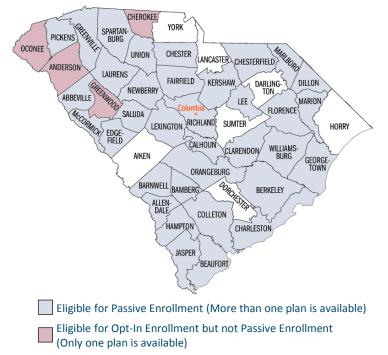
County	Absolute Total Care	First Choice VIP Care Plus	Molina Dual Options	County Total
Abbeville	28	65	0	93
Aiken	0	0	0	0
Allendale	0	21	17	38
Anderson	0	191	0	191
Bamberg	18	26	28	72
Barnwell	14	29	23	66
Beaufort	81	87	0	168
Berkeley	142	149	0	291
Calhoun	12	10	21	43
Charleston	276	302	224	802
Cherokee	0	100	0	100
Chester	29	27	48	104
Chesterfield	67	63	51	181
Clarendon	57	85	0	142
Colleton	58	36	45	139
Darlington	0	0	0	0
Dillon	58	56	58	172
Dorchester	0	0	0	0
Edgefield	0	25	32	57
Fairfield	24	52	42	118
Florence	171	188	242	601
Georgetown	108	118	0	226
Greenville	197	307	280	784
Greenwood	0	10	0	10
Hampton	42	50	0	92
Horry	0	0	0	0
Jasper	31	21	0	52
Kershaw	23	81	79	183
Lancaster	0	0	0	0
Laurens	36	113	78	227
Lee	27	35	42	104
Lexington	50	134	151	335
McCormick	60	54	73	187
Marion	37	50	45	132
Marlboro	6	18	10	34
Newberry	19	46	41	106
Oconee	0	105	0	105
Orangeburg	197	206	0	403
Pickens	57	156	0	213
Richland	142	218	198	558
Saluda	12	23	18	53
Spartanburg	131	529	1	661
Sumter	0	0	0	0
Union	8	47	23	78
Williamsburg	53	60	53	166
York	0	0	0	0
Total	2,271	3,893	1,923	8,087

Sources: SCDHHS Medicaid Management Information System, CMS Monthly Full Enrollment Data File (Updated May 2017)

TOP 10 COUNTIES BY ENROLLMENT



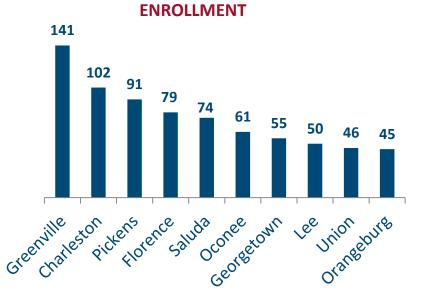
HEALTHY CONNECTIONS PRIME COUNTY PARTICIPATION



Healthy Connections Prime is not yet available

Healthy Connections Prime HCBS Waiver Enrollment

County	Absolute Total Care	First Choice VIP Care Plus	Molina Dual Options	County Total
Abbeville	7	10	0	17
Aiken	0	0	0	0
Allendale	0	4	4	8
Anderson	0	38	0	38
Bamberg	7	3	6	16
Barnwell	3	4	0	7
Beaufort	6	7	0	13
Berkeley	18	19	0	37
Calhoun	3	0	4	7
Charleston	29	39	34	102
Cherokee	0	15	0	15
Chester	8	6	8	22
Chesterfield	0	8	3	11
Clarendon	11	28	0	39
Colleton	6	7	1	14
Darlington	0	0	0	0
Dillon	3	10	3	16
Dorchester	0	0	0	0
Edgefield	0	5	4	9
airfield	6	12	8	26
lorence	21	28	30	79
Georgetown	32	23	0	55
Greenville	49	48	44	141
Greenwood	4	6	0	10
lampton	0	0	0	0
Horry	5	0	0	5
asper	2	9	12	23
Kershaw	0	0	0	0
ancaster	11	13	8	32
aurens	4	5	6	15
.ee	8	25	17	50
_exington	10	10	14	34
Marion	7	5	1	13
Varlboro	3	1	1	5
McCormick	3	11	4	18
Newberry	0	18	0	18
Dconee	28	33	0	61
Drangeburg	17	28	0	45
Pickens	26	39	26	91
Richland	20	0	20	4
aluda	17	57	0	74
partanburg	0	0	0	0
Sumter	1	4	2	7
Jnion	1	4 18	13	46
Williamsburg	0	18	0	46
/ork	0	0	0	0
UIK	0	0	0	0



CURRENT TOP 10 COUNTIES BY WAIVER

HCBS WAIVER UTILIZATION

Waiver Service	Total
Community Choices	1,202
HIV/AIDS	18
Mechanical Ventilator Dependent	3
Total	1,223

Sources: SCDHHS Medicaid Management Information System, CMS Monthly Full Enrollment Data File (Updated May 2017)

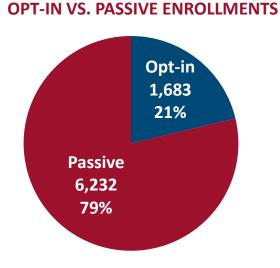
June 2017



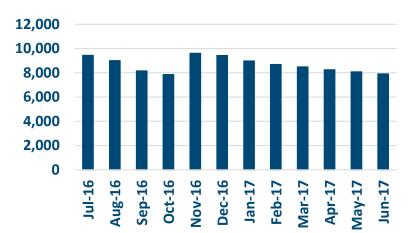



June 2017 Active Enrollments

Enrollment Breakdown by Source



TOTAL ENROLLMENT BY MONTH*





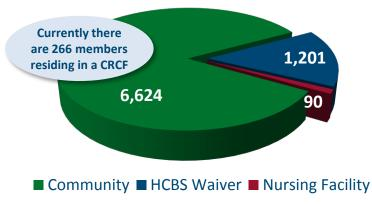
Nursing Facility Usage and Enrollee Demographics

NURSING FACILITY UTILIZATION

Type of Stay	Total
Non-Custodial**	66
Custodial	90
Total	156

****** Portions of this chart are self-reported MMP data.

ENROLLEE POPULATION BREAKDOWN



Passive Enrollment 2017 is Underway!

Eligible beneficiaries are being enrolled monthly. 60-day notices were sent May 19th with enrollment details for beneficiaries with the earliest effective dates of August 1, 2017.

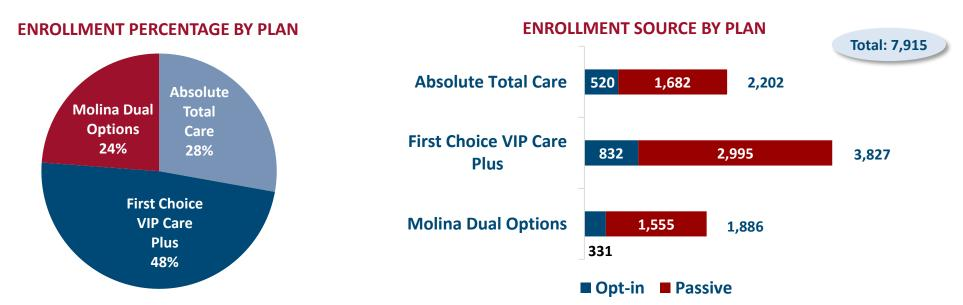
On May 17, 2017, CMS sent a notice to remind providers that they should not influence patient choice of a health plan. <u>Click here</u> for a copy of the Beneficiary Choice Notice for Providers.

* Coverage for Wave 1 passive enrollees started on April 1, 2016 and coverage for Wave 2 passive enrollees started on July 1, 2016 Sources: SCDHHS Medicaid Management Information System, CMS Monthly Full Enrollment Data File (Updated June 2017)

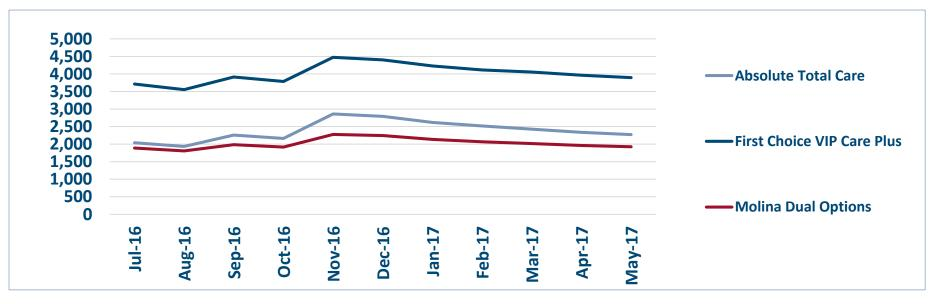
June 2017 Active Enrollments

Healthy Connections

Enrollment by Plan



Monthly Enrollment By Plan

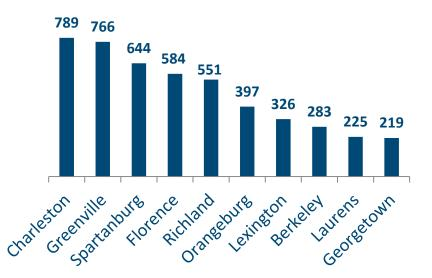


Healthy Connections Prime Active Enrollment

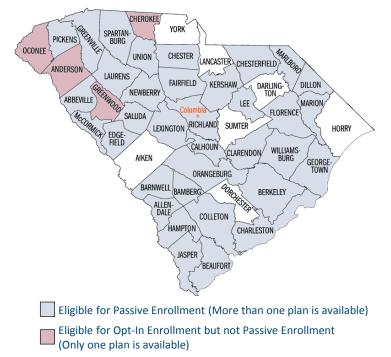
	Care	Plus	Molina Dual Options	County Total
Abbeville	28	65	0	93
Aiken	0	0	0	0
Allendale	1	21	16	38
Anderson	0	191	1	192
Bamberg	18	25	27	70
Barnwell	15	29	23	67
Beaufort	78	89	0	167
Berkeley	139	144	0	283
Calhoun	10	10	21	41
Charleston	273	295	221	789
Cherokee	0	97	0	97
Chester	29	27	46	102
Chesterfield	61	62	47	170
Clarendon	55	85	0	140
Colleton	56	32	43	131
Darlington	0	0	0	0
Dillon	57	55	57	169
Dorchester	0	0	0	0
Edgefield	0	24	31	55
Fairfield	23	51	42	116
Florence	162	185	237	584
Georgetown	102	117	0	219
Greenville	193	301	272	766
Greenwood	0	12	0	12
Hampton	41	48	0	89
Horry	0	0	0	0
Jasper	30	21	0	51
Kershaw	23	80	75	178
Lancaster	0	0	0	0
Laurens	39	111	75	225
Lee	24	34	42	100
Lexington	49	130	147	326
McCormick	59	53	71	183
Marion	35	49	44	128
Marlboro	6	18	10	34
Newberry	19	44	41	104
Oconee	0	104	0	104
Orangeburg	191	206	0	397
Pickens	53	151	1	205
Richland	135	217	199	551
Saluda	135	217	199	53
		515	3	644
Spartanburg Sumter	126 0	0	3	0
	8	47	22	
Union	-			77
Williamsburg	52	60	53	165 0
York	0	0		
Total	2,202	3,827	1,886	7,915

Sources: SCDHHS Medicaid Management Information System, CMS Monthly Full Enrollment Data File (Updated June 2017)

TOP 10 COUNTIES BY ENROLLMENT



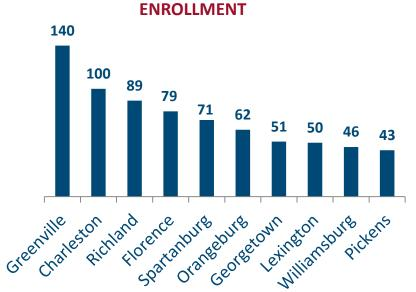
HEALTHY CONNECTIONS PRIME COUNTY PARTICIPATION



Healthy Connections Prime is not yet available

Healthy Connections Prime HCBS Waiver Enrollment

	First Choice VIP			
County	Absolute Total Care	Care Plus	Molina Dual Options	County Total
Abbeville	7	10	0	17
Aiken	0	0	0	0
Allendale	0	4	4	8
Anderson	0	38	0	38
Bamberg	7	3	6	16
Barnwell	3	3	0	6
Beaufort	6	5	0	11
Berkeley	17	18	0	35
Calhoun	2	0	4	6
Charleston	29	40	31	100
Cherokee	0	15	0	15
Chester	8	6	8	22
Chesterfield	0	7	4	11
Clarendon	10	28	0	38
Colleton	7	6	1	14
Darlington	0	0	0	0
Dillon	3	10	2	15
Dorchester	0	0	0	0
Edgefield	0	5	4	9
Fairfield	6	11	8	25
Florence	19	30	30	79
Georgetown	31	20	0	51
Greenville	49	49	42	140
Greenwood	0	0	0	0
Hampton	4	6	0	10
Horry	0	0	0	0
Jasper	4	0	0	4
Kershaw	2	9	11	22
Lancaster	0	0	0	0
Laurens	12	13	7	32
Lee	4	5	6	15
Lexington	8	25	17	50
Marion	10	9	14	33
Marlboro	7	6	1	14
McCormick	2	1	1	4
Newberry	3	11	6	20
Oconee	0	18	0	18
Orangeburg	29	33	0	62
Pickens	17	26	0	43
Richland	24	40	25	89
Saluda	2	1	2	5
Spartanburg	17	54	0	71
Sumter	0	0	0	0
Union	1	4	2	7
Williamsburg	15	18	13	46
York	0	0	0	0
Total	365	587	249	1,201



CURRENT TOP 10 COUNTIES BY WAIVER

HCBS WAIVER UTILIZATION

Waiver Service	Total
Community Choices	1,182
HIV/AIDS	17
Mechanical Ventilator Dependent	2
Total	1,201

Sources: SCDHHS Medicaid Management Information System, CMS Monthly Full Enrollment Data File (Updated June 2017)

July 2017



Healthy Connections

July Active Enrollments 7,818

June Active Enrollments

7,915

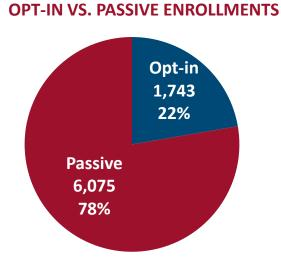
Monthly

Enrollment Change

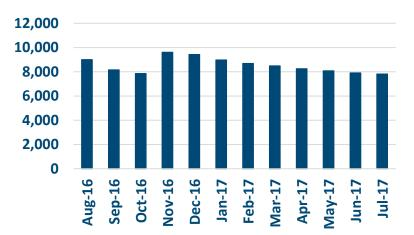
-1%

July 2017 Active Enrollments

Enrollment Breakdown by Source



TOTAL ENROLLMENT BY MONTH



PROVIDER WEBINAR SERIES

1,175

88

On July 11th, Healthy Connections Prime and SC Thrive kicked-off a series of bi-monthly webinars tailored specifically to providers. The first webinar covered a program introduction, benefits, and other key program topics, and is a great introduction for new providers as well as quick refresher for existing providers. The first webinar will be repeated on September 12, 2017 for those who did not have a chance to attend the first one. Network and nonnetwork providers are welcomed to join! Click here to register.

Nursing Facility Usage and Enrollee Demographics

Currently there

are 257 members

residing in a CRCF

6.555

Type of StayTotalNon-Custodial**81Custodial88Total169

NURSING FACILITY UTILIZATION

** Portions of this chart are self-reported MMP data.

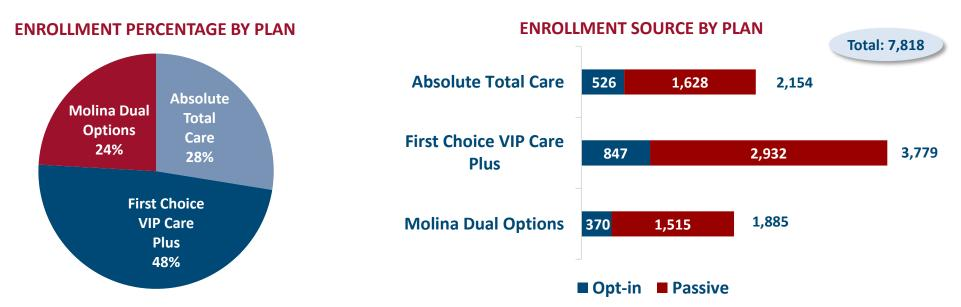
ENROLLEE POPULATION BREAKDOWN

■ Community ■ HCBS Waiver ■ Nursing Facility

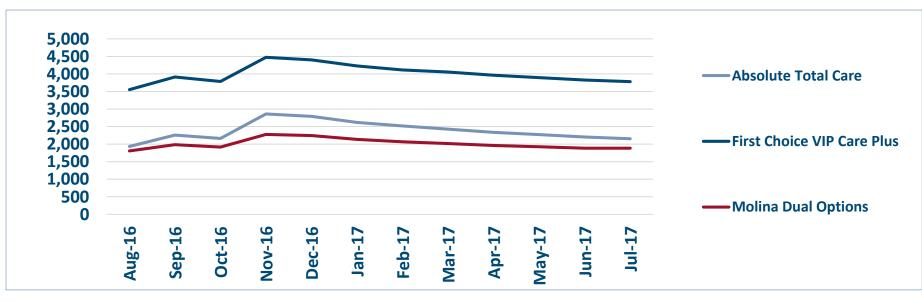
July 2017 Active Enrollments

Healthy Connections

Enrollment by Plan

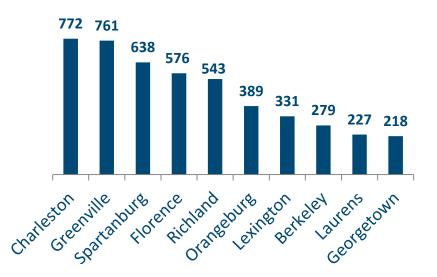


Monthly Enrollment By Plan

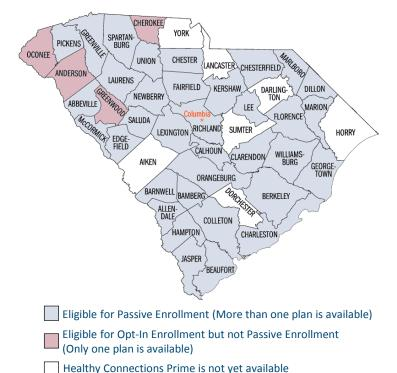


Abbeville27Aiken0Allendale1Anderson0Bamberg17Barnwell14Beaufort75Berkeley141Calhoun10Charleston268Cherokee0Chester29Chesterfield59Clarendon54Colleton40Darlington0Dillon57Dorchester0Edgefield0Fairfield23Florence163Georgetown102Greenville192Greenvoid0Hampton38Horry0Jasper29Kershaw22Lancaster0Laurens38Lee24Lexington49McCormick57Marion35Marlboro5Newberry19Oconee0Orangeburg187Pickens51Richland136Saluda11Spartanburg123Sumter0Union7Williamsburg51	oice VIP Care Plus	Molina Dual Options	County Total
Allendale1Anderson0Bamberg17Barnwell14Beaufort75Berkeley141Calhoun10Charleston268Cherokee0Chester29Chesterfield59Clarendon54Colleton40Darlington0Dillon57Dorchester0Edgefield0Fairfield23Florence163Georgetown102Greenville192Greenwood0Hampton38Horry0Jasper29Kershaw22Lancaster0Laurens38Lee24Lexington49McCormick57Marion35Marlboro5Newberry19Oconee0Orangeburg187Pickens51Richland136Saluda11Spartanburg123Sumter0Union7	64	0	91
Anderson0Bamberg17Barnwell14Beaufort75Berkeley141Calhoun10Charleston268Cherokee0Chester29Chesterfield59Clarendon54Colleton40Darlington0Dillon57Dorchester0Edgefield0Fairfield23Florence163Georgetown102Greenville192Greenvood0Hampton38Horry0Lancaster0Laurens38Lee24Lexington49McCormick57Marion35Marlboro5Newberry19Oconee0Orangeburg187Pickens51Richland136Saluda11Spartanburg123Sumter0Union7	0	0	0
Bamberg17Barnwell14Baufort75Berkeley141Calhoun10Charleston268Cherokee0Chester29Chesterfield59Clarendon54Colleton40Darlington0Dillon57Dorchester0Edgefield0Edgefield0Edrenville192Greenville192Greenwood0Hampton38Horry0Lancaster0Laurens38Lee24Lexington49McCormick57Mariboro5Newberry19Docnee0Drangeburg187Pickens51Richland136Saluda11Spartanburg123Sumter0Jnion7	20	17	38
Barnwell14Beaufort75Berkeley141Calhoun10Charleston268Cherokee0Chester29Chesterfield59Clarendon54Colleton40Darlington0Dillon57Dorchester0Edgefield0Edifield23Florence163Georgetown102Greenville192Greenwood0Hampton38Horry0Lancaster0Laurens38Lee24Lexington49McCormick57Marion35Marlboro5Newberry19Docnee0Drangeburg187Pickens51Richland136Saluda11Spartanburg123Sumter0Jnion7	191	0	191
Beaufort75Berkeley141Calhoun10Charleston268Cherokee0Chester29Chesterfield59Clarendon54Colleton40Darlington0Dillon57Dorchester0Edgefield0Edirfield23Florence163Georgetown102Greenville192Greenwood0Hampton38Horry0Lancaster0Laurens38Lee24Lexington49McCormick57Marilon5Newberry19Doconee0Drangeburg187Pickens51Richland136Saluda11Spartanburg123Sumter0Jnion7	24	30	71
Berkeley141Calhoun10Charleston268Cherokee0Chester29Chesterfield59Clarendon54Colleton40Darlington0Dillon57Dorchester0Edgefield0Edirfield23Florence163Georgetown102Greenville192Greenwood0Hampton38Horry0Lancaster0Laurens38Lee24Lexington49McCormick57Marilon5Newberry19Docnee0Drangeburg187Pickens51Richland136Saluda11Spartanburg123Sumter0Jnion7	29	22	65
Calhoun10Charleston268Cherokee0Chester29Chesterfield59Clarendon54Colleton40Darlington0Dillon57Dorchester0Edgefield0Ediffield23Florence163Georgetown102Greenville192Greenwood0Hampton38Horry0Lancaster0Laurens38Lee24Lexington49McCormick57Mariboro5Newberry19Docnee0Drangeburg187Pickens51Richland136Saluda11Spartanburg123Sumter0Jnion7	87	0	162
Charleston268Cherokee0Chester29Chesterfield59Clarendon54Colleton40Darlington0Dillon57Dorchester0Edgefield0Garfifield23Florence163Georgetown102Greenwille192Greenwood0Hampton38Horry0asper29Kershaw22Lancaster0Laurens38Lee24Lexington49McCormick57Mariboro5Newberry19Docnee0Drangeburg187Pickens51Richland136Galuda11Gartanburg123Gumter0Jinion7	138	0	279
Cherokee0Chester29Chesterfield59Clarendon54Colleton40Darlington0Dillon57Dorchester0Edgefield0Fairfield23Florence163Georgetown102Greenville192Greenwood0Hampton38Horry0Lancaster0Laurens38Lee24Lexington49McCormick57Mariboro5Newberry19Docnee0Drangeburg187Pickens51Richland136Saluda11Gartanburg123Sumter0Jnion7	9	20	39
Chester29Chesterfield59Clarendon54Colleton40Darlington0Dillon57Dorchester0Edgefield0Garifield23Florence163Georgetown102Greenville192Greenwood0Hampton38Horry0asper29Kershaw22Lancaster0Laurens38Lee24Lexington49McCormick57Mariboro5Newberry19Docnee0Drangeburg187Pickens51Richland136Galuda11Gartanburg123Gumter0Jinion7	292	212	772
Chesterfield59Clarendon54Colleton40Darlington0Dillon57Dorchester0Edgefield0Fairfield23Florence163Georgetown102Greenville192Greenwood0Hampton38Horry0asper29Kershaw22Lancaster0Laurens38Lee24Lexington49McCormick57Marilonro5Newberry19Docnee0Drangeburg187Pickens51Richland136Galuda11Gartanburg123Gumter0Jinion7	102	0	102
Clarendon54Colleton40Darlington0Darlington0Dillon57Dorchester0Edgefield0Fairfield23Florence163Georgetown102Greenville192Greenwood0Hampton38Horry0asper29Kershaw22Lancaster0Laurens38Lee24Lexington49McCormick57Mariboro5Newberry19Docnee0Drangeburg187Pickens51Richland136Galuda11Gartanburg123Sumter0Jnion7	27	40	96
Colleton40Darlington0Darlington0Dillon57Dorchester0Edgefield0Fairfield23Florence163Georgetown102Greenville192Greenwood0Hampton38Horry0asper29Kershaw22Lancaster0Laurens38Lee24Lexington49McCormick57Mariboro5Newberry19Docnee0Drangeburg187Pickens51Richland136Galuda11Gartanburg123Gumter0Jnion7	59	48	166
Colleton40Darlington0Darlington0Dillon57Dorchester0Edgefield0Fairfield23Florence163Georgetown102Greenville192Greenwood0Hampton38Horry0asper29Kershaw22Lancaster0Laurens38Lee24Lexington49McCormick57Mariboro5Newberry19Docnee0Drangeburg187Pickens51Richland136Galuda11Gartanburg123Gumter0Jnion7	84	0	138
Dillon57Dorchester0Edgefield0Edgefield0Fairfield23Florence163Georgetown102Greenville192Greenwood0Hampton38Horry0asper29Kershaw22Lancaster0Laurens38Lee24Lexington49McCormick57Mariboro5Newberry19Docnee0Drangeburg187Pickens51Richland136Galuda11Gpartanburg123Sumter0Jnion7	32	66	138
Dillon57Dorchester0Edgefield0Edgefield0Fairfield23Florence163Georgetown102Greenville192Greenwood0Hampton38Horry0Jasper29Kershaw22Lancaster0Laurens38Lee24Lexington49McCormick57Marilon35Marlboro5Newberry19Docnee0Drangeburg187Pickens51Richland136Saluda11Gartanburg123Sumter0Jnion7	0	0	0
Dorchester0Edgefield0Filterence163Georgetown102Greenville192Greenwood0Hampton38Horry0Jasper29Kershaw22Lancaster0Laurens38Lee24Lexington49McCormick57Marilooro5Newberry19Docnee0Drangeburg187Pickens51Richland136Saluda11Gartanburg123Sumter0Jnion7	55	52	164
Edgefield0Fairfield23Florence163Georgetown102Greenville192Greenwood0Hampton38Horry0Jasper29Kershaw22Lancaster0Laurens38Lee24Lexington49McCormick57Marion35Marlboro5Newberry19Docnee0Drangeburg187Pickens51Richland136Saluda11Spartanburg123Sumter0Jnion7	0	0	0
Fairfield23Florence163Georgetown102Greenville192Greenwood0Hampton38Horry0Hasper29Kershaw22Lancaster0Laurens38Lee24Lexington49McCormick57Marion35Marlboro5Newberry19Docnee0Drangeburg187Pickens51Richland136Saluda11Spartanburg123Sumter0Jnion7	24	32	56
Florence163Georgetown102Greenville192Greenwood0Hampton38Horry0asper29Kershaw22Lancaster0Laurens38Lee24Lexington49McCormick57Mariboro5Newberry19Docnee0Drangeburg187Dickens51Richland136Galuda11Gartanburg123Gumter0Jinion7	51	42	116
Georgetown102Greenville192Greenwood0Hampton38Horry0asper29Kershaw22Lancaster0Laurens38Lee24Lexington49McCormick57Marion35Marlboro5Newberry19Doonee0Drangeburg187Pickens51Richland136Galuda11Gartanburg123Gumter0Jnion7	182	231	576
Greenville192Greenwood0Hampton38Horry0asper29Kershaw22Lancaster0Laurens38Lee24Lexington49McCormick57Marion35Marlboro5Newberry19Docnee0Drangeburg187Pickens51Richland136Galuda11Gpartanburg123Sumter0Jnion7	116	0	218
Greenwood0Hampton38Horry0Jasper29Kershaw22Lancaster0Laurens38Lee24Lexington49McCormick57Marion35Marlboro5Newberry19Docnee0Drangeburg187Pickens51Richland136Saluda11Spartanburg123Sumter0Jnion7	298	271	761
Hampton38Horry0asper29Kershaw22Lancaster0Laurens38Lee24Lexington49McCormick57Marion35Marlboro5Newberry19Docnee0Drangeburg187Pickens51Richland136Galuda11Spartanburg123Sumter0Jnion7	12	0	12
Horry0asper29Kershaw22Lancaster0Laurens38Lee24Lexington49McCormick57Marion35Marlboro5Newberry19Docnee0Drangeburg187Pickens51Richland136Saluda11Spartanburg123Sumter0Jnion7	47	2	87
Asper29Kershaw22Lancaster0Laurens38Lee24Lexington49McCormick57Mariboro5Newberry19Donnee0Drangeburg187Pickens51Richland136Saluda11Spartanburg123Sumter0Jnion7	0	0	0
Kershaw22Lancaster0Laurens38Lee24Lexington49McCormick57Marion35Marlboro5Newberry19Doonee0Drangeburg187Pickens51Richland136Galuda11Spartanburg123Gumter0Jnion7	21	0	50
ancaster 0 aurens 38 aee 24 eexington 49 McCormick 57 Marion 35 Marlboro 5 Newberry 19 Doonee 0 Drangeburg 187 Pickens 51 Richland 136 Saluda 11 Spartanburg 123 Sumter 0 Jnion 7	78	68	168
aurens38.ee24.exington49McCormick57Marion35Marlboro5Newberry19Donee0Drangeburg187Pickens51Richland136Galuda11Spartanburg123Gumter0Jnion7	0	0	0
ee 24 exington 49 McCormick 57 Marion 35 Marlboro 5 Newberry 19 Oconee 0 Drangeburg 187 Pickens 51 Richland 136 Saluda 11 Spartanburg 123 Sumter 0 Jnion 7	111	78	227
exington 49 McCormick 57 Marion 35 Marlboro 5 Newberry 19 Oconee 0 Drangeburg 187 Pickens 51 Richland 136 Saluda 11 Spartanburg 123 Sumter 0 Jnion 7	34	42	100
McCormick57Marion35Mariboro5Newberry19Doconee0Drangeburg187Pickens51Richland136Galuda11Spartanburg123Gumter0Jnion7	124	158	331
Marion35Marlboro5Newberry19Doconee0Drangeburg187Pickens51Richland136Saluda11Spartanburg123Sumter0Jnion7	51	77	185
Marlboro5Newberry19Oconee0Drangeburg187Pickens51Richland136Galuda11Spartanburg123Gumter0Jnion7	49	45	129
Newberry 19 Deconee 0 Drangeburg 187 Pickens 51 Richland 136 Galuda 11 Gpartanburg 123 Gumter 0 Jnion 7	17	8	30
Doconee0Drangeburg187Dickens51Richland136Galuda11Gpartanburg123Sumter0Jnion7	43	41	103
Drangeburg187Dickens51Dickens51Dickland136Galuda11Gpartanburg123Gumter0Jnion7	43	0	103
Pickens 51 Richland 136 Galuda 11 Spartanburg 123 Gumter 0 Jinon 7	202	0	389
Richland 136 Galuda 11 Spartanburg 123 Sumter 0 Jnion 7	202 149	1	201
aluda 11 partanburg 123 sumter 0 Jnion 7	212	195	543
partanburg 123 Sumter 0 Jnion 7			
Junter 0 Jnion 7	22	15 3	48
Jnion 7	512		638
	0	0	0
	50	20	77
Ű	58	49	158
/ork 0 Total 2,154	0 3,779	0 1,885	0 7,818

TOP 10 COUNTIES BY ENROLLMENT



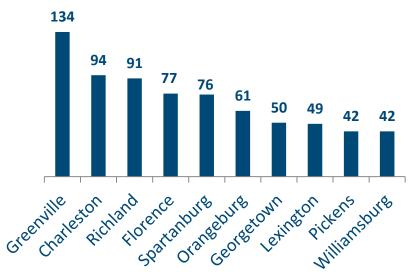
HEALTHY CONNECTIONS PRIME COUNTY PARTICIPATION



Sources: SCDHHS Medicaid Management Information System, CMS Monthly Full Enrollment Data File (Updated July 2017)

County	Absolute Total Care	First Choice VIP Care Plus	Molina Dual Options	County Total
Abbeville	6	10	0	16
Aiken	0	0	0	0
Allendale	0	4	3	7
Anderson	0	36	0	36
Bamberg	7	3	6	16
Barnwell	3	3	0	6
Beaufort	7	7	0	14
Berkeley	17	17	0	34
Calhoun	2	0	4	6
Charleston	28	40	26	94
Cherokee	0	14	0	14
Chester	8	6	6	20
Chesterfield	1	6	4	11
Clarendon	9	27	0	36
Colleton	3	7	7	17
Darlington	0	0	0	0
Dillon	3	10	4	17
Dorchester	0	0	0	0
Edgefield	0	4	3	7
Fairfield	6	10	7	23
Florence	19	28	30	77
Georgetown	31	19	0	50
Greenville	47	45	42	134
Greenwood	0	0	0	0
Hampton	4	6	0	10
Horry	0	0	0	0
lasper	3	1	0	4
Kershaw	3	8	8	19
ancaster	0	0	0	0
aurens	12	12	9	33
-ee	4	4	7	15
Lexington	8	25	16	49
Varion	10	9	16	32
Marlboro	8	6	13	15
McCormick	2	1	1	4
Newberry	3	1 10	6	4 19
Oconee	0	10	0	19
		34	0	61
Orangeburg Pickens	27	34 28	0	61 42
Richland		40	-	
	24	-	27	91
Saluda	1	1	1	3
Spartanburg	17	59	0	76
Sumter	0	0	0	0
Jnion	1	4	2	7
Williamsburg	14	17	11	42
/ork	0	0	0	0





HCBS WAIVER UTILIZATION

Waiver Service	Total
Community Choices	1,157
HIV/AIDS	17
Mechanical Ventilator Dependent	1
Total	1,175

Sources: SCDHHS Medicaid Management Information System, CMS Monthly Full Enrollment Data File (Updated July 2017)

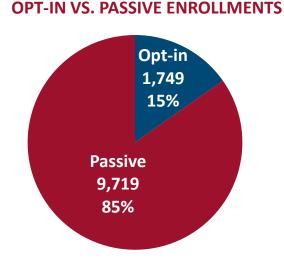
August 2017



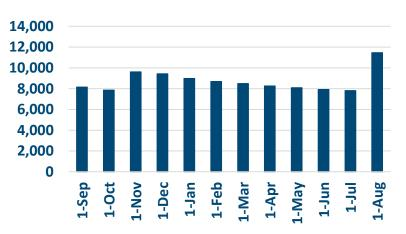
August 2017 Active Enrollments



Enrollment Breakdown by Source



TOTAL ENROLLMENT BY MONTH*

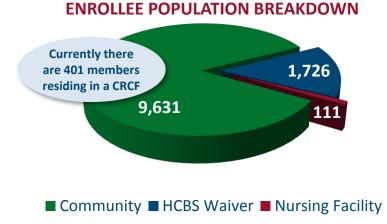


* 2017 Passive Enrollment begins August 1, 2017.

Nursing Facility Usage and Enrollee Demographics



** Portions of this chart are self-reported MMP data.



July Active Enrollments 7,818

August Active

Enrollments 11,468

Monthly Enrollment Change 47%

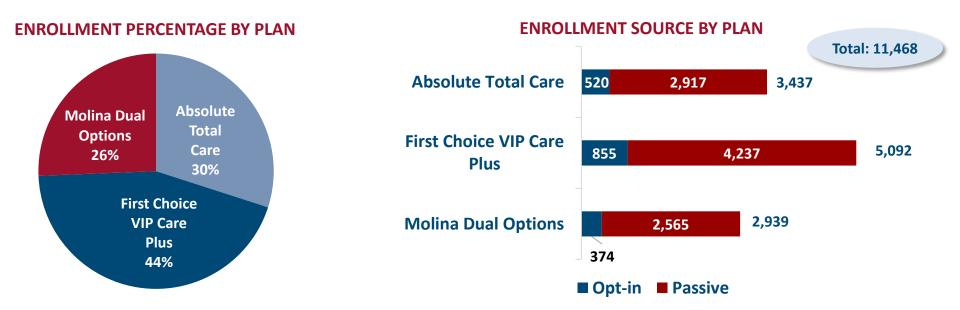
Program Assistance for Beneficiaries

Beneficiaries that are interested in learning more about Healthy Connections Prime can contact the SC Thrive Customer Service Center at (800) 726-8774, Monday-Friday, 8:30 a.m. – 5 p.m. TTY users call 711. They can also contact South Carolina Healthy Connections Choices Customer Service Center at (877) 552-4642, Monday-Friday, 8:00 a.m. – 6 p.m. to speak with an enrollment counselor for details on how to enroll or make changes to enrollment. TTY users call (877) 552-4670 for assistance.

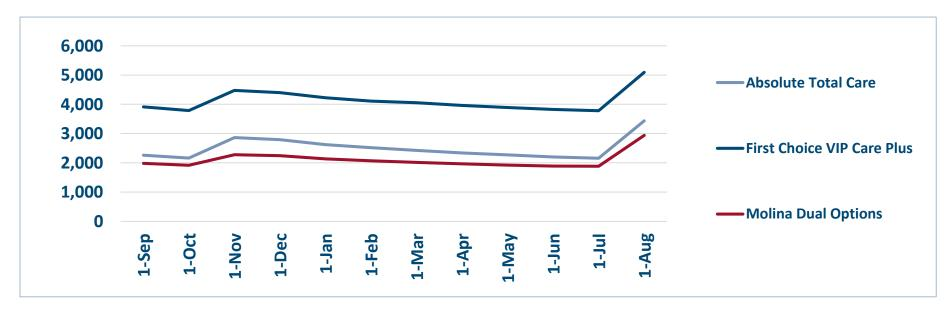
August 2017 Active Enrollments

Healthy Connections

Enrollment by Plan



Monthly Enrollment By Plan

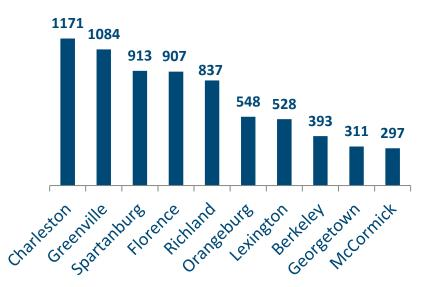


Sources: SCDHHS Medicaid Management Information System, CMS Monthly Full Enrollment Data File (Updated August 2017)

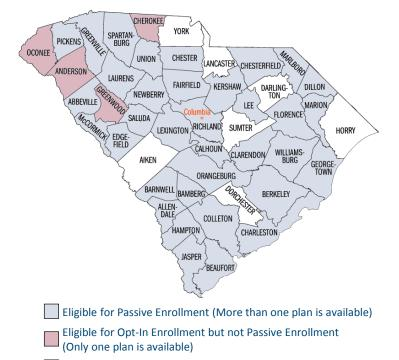
County	Absolute Total	First Choice VIP Care	Molina Dual Options	County Total
Abbeville	Care 35	Plus 73	14	122
Aiken	0	0	0	0
Allendale	6	26 191	23	55 191
Anderson	-	-		
Bamberg	25	32	39	96
Barnwell	26	42	35	103
Beaufort	126	132	0	258
Berkeley	198	195	0	393
Calhoun	19	20	28	67
Charleston	404	421	346	1171
Cherokee	0	100	0	100
Chester	51	53	65	169
Chesterfield	93	93	78	264
Clarendon	92	120		212
Colleton	61	54	90	205
Darlington	0	0	0	0
Dillon	83	88	84	255
Dorchester	0	0	0	0
Edgefield	9	33	43	85
Fairfield	36	68	60	164
lorence	270	288	349	907
Georgetown	138	173		311
Greenville	313	396	375	1084
Greenwood		12		12
Hampton	48	61	14	123
Horry	0	0	0	0
lasper	40	36	0	76
Kershaw	55	115	110	280
ancaster	0	0	0	0
aurens	62	136	95	293
_ee	41	48	62	151
Lexington	114	192	222	528
McCormick	91	89	117	297
Marion	57	67	60	184
Marlboro	10	21	15	46
Newberry	34	57	49	140
Oconee	0	104	0	104
Orangeburg	264	284	0	548
Pickens	80	178	31	289
Richland	233	301	303	837
Saluda	19	28	25	72
Spartanburg	210	604	99	913
Sumter	0	0	0	0
Jnion	14	67	26	107
Williamsburg	80	94	82	256
York	0	0	0	0
Total	3,437	5,092	2,939	11,468

Sources: SCDHHS Medicaid Management Information System, CMS Monthly Full Enrollment Data File (Updated August 2017)

TOP 10 COUNTIES BY ENROLLMENT



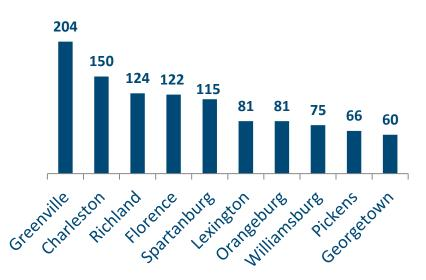
HEALTHY CONNECTIONS PRIME COUNTY PARTICIPATION



Healthy Connections Prime is not yet available

County	Absolute Total Care	First Choice VIP Care Plus	Molina Dual Options	County Total
Abbeville	7	14	4	25
Aiken	0	0	0	0
Allendale	1	5	5	11
Anderson	0	37	0	37
Bamberg	8	6	6	20
Barnwell	6	4	2	12
Beaufort	10	15	0	25
Berkeley	23	26	0	49
Calhoun	3	1	4	8
Charleston	41	63	46	150
Cherokee	0	14	0	14
Chester	8	8	12	28
Chesterfield	3	7	8	18
Clarendon	17	33	0	50
Colleton	3	11	10	24
Darlington	0	0	0	0
Dillon	7	17	5	29
Dorchester	0	0	0	0
Edgefield	0	4	4	8
Fairfield	10	18	12	40
Florence	36	41	45	122
Georgetown	32	28	0	60
Greenville	73	69	62	204
Greenwood	0	0	0	0
Hampton	5	9	1	15
Horry	0	0	0	0
Jasper	5	4	0	9
Kershaw	5	10	15	30
Lancaster	0	0	0	0
Laurens	16	15	8	39
Lee	3	9	13	25
Lexington	21	36	24	81
Marion	17	14	20	51
Marlboro	10	6	3	19
McCormick	2	1	1	4
Newberry	4	13	6	23
Oconee	0	17	0	17
Orangeburg	31	50	0	81
Pickens	19	38	9	66
Richland	33	56	35	124
Saluda	2	1	3	6
Spartanburg	30	79	6	115
Sumter	0	0	0	0
Union	1	8	3	12
Williamsburg	26	27	22	75
York	0	0	0	0
Total	518	814	394	1,726

CURRENT TOP 10 COUNTIES BY WAIVER ENROLLMENT



HCBS WAIVER UTILIZATION

Waiver Service	Total
Community Choices	1,695
HIV/AIDS	30
Mechanical Ventilator Dependent	1
Total	1,726

September 2017



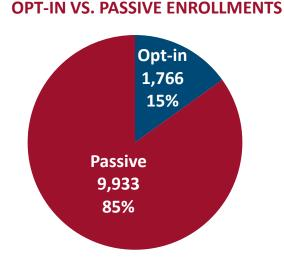
September 2017 Active Enrollments



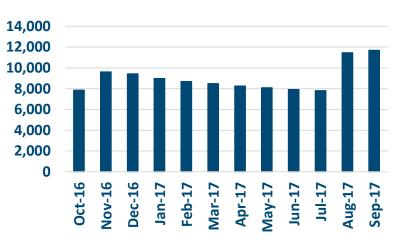
September Active

Enrollments 11,699

Enrollment Breakdown by Source



TOTAL ENROLLMENT BY MONTH*



* 2017 Passive Enrollment begins August 1, 2017.

Nursing Facility Usage and Enrollee Demographics

Type of StayTotalNon-Custodial**100Custodial123Total223

NURSING FACILITY UTILIZATION

** Portions of this chart are self-reported MMP data.

Currently there are 412 members residing in a CRCF 9,831 123 Community HCBS Waiver Nursing Facility

ENROLLEE POPULATION BREAKDOWN



Monthly Enrollment Change 2%

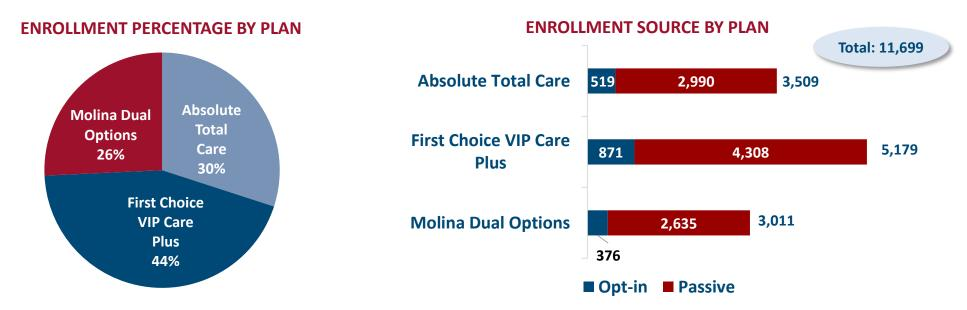
Program Assistance for Beneficiaries

Beneficiaries that are interested in learning more about Healthy Connections Prime can contact the SC Thrive Customer Service Center at (800) 726-8774, Monday-Friday, 8:30 a.m. – 5 p.m. TTY users call 711. They can also contact South Carolina Healthy Connections Choices Customer Service Center at (877) 552-4642, Monday-Friday, 8:00 a.m. – 6 p.m. to speak with an enrollment counselor for details on how to enroll or make changes to enrollment. TTY users call (877) 552-4670 for assistance.

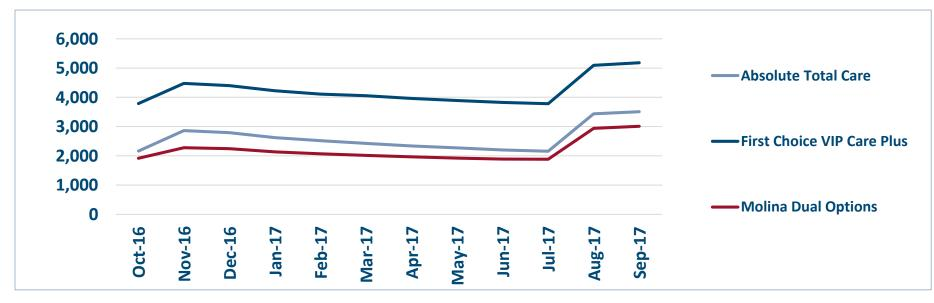
September 2017 Active Enrollments



Enrollment by Plan

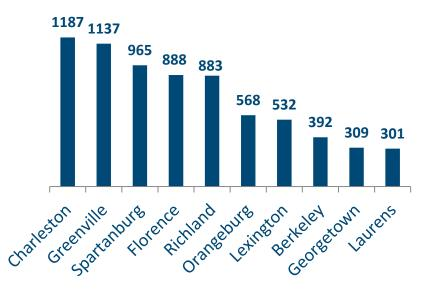


Monthly Enrollment By Plan

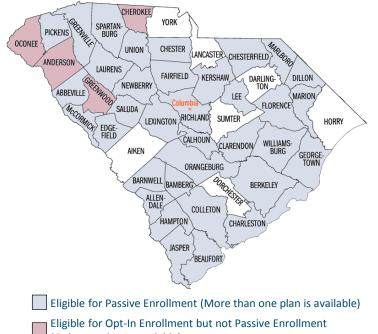


County	Absolute Total Care	First Choice VIP Care Plus	Molina Dual Options	County Total
Abbeville	32	71	14	117
Aiken	0	0	0	0
Allendale	7	26	22	55
Anderson	0	188	0	188
Bamberg	25	35	40	100
Barnwell	29	43	36	108
Beaufort	126	135	0	261
Berkeley	198	193	1	392
Calhoun	20	23	27	70
Charleston	407	426	354	1187
Cherokee	0	100	1	101
Chester	55	58	66	179
Chesterfield	92	91	78	261
Clarendon	93	119	0	212
Colleton	60	51	95	206
Darlington	0	0	0	0
Dillon	82	87	82	251
Dorchester	0	0	1	1
Edgefield	11	35	46	92
Fairfield	36	68	62	166
Florence	265	284	339	888
Georgetown	138	171	0	309
Greenville	337	414	386	1137
Greenwood	0	13	0	13
Hampton	51	63	17	131
Horry	0	0	0	0
Jasper	44	38	0	82
Kershaw	51	114	112	277
Lancaster	0	0	0	0
Laurens	63	137	101	301
Lee	44	51	66	161
Lexington	110	196	226	532
McCormick	85	87	112	284
Marion	55	69	62	186
Marlboro	12	23	13	48
Newberry	37	60	54	151
Oconee	1	104	0	105
Orangeburg	273	295	0	568
Pickens	78	181	31	290
Richland	252	320	31	883
Saluda	252	28	29	883 77
	20	622	116	965
Spartanburg				
Sumter	0	0	0	0
Union	16	67	27	110
Williamsburg	77	93 0	84	254 0
York	0	U	0	0

TOP 10 COUNTIES BY ENROLLMENT



HEALTHY CONNECTIONS PRIME COUNTY PARTICIPATION

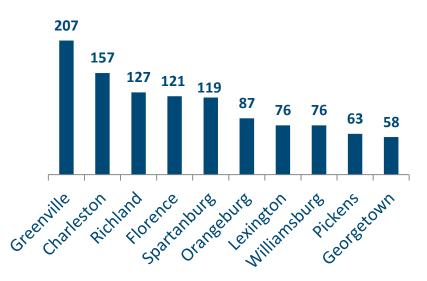


(Only one plan is available)

Healthy Connections Prime is not yet available

County	Absolute Total Care	First Choice VIP Care Plus	Molina Dual Options	County Total
Abbeville	6	14	3	23
Aiken	0	0	0	0
Allendale	1	5	5	11
Anderson	0	37	0	37
Bamberg	8	6	6	20
Barnwell	8	3	4	15
Beaufort	11	14	0	25
Berkeley	24	25	1	50
Calhoun	4	1	4	9
Charleston	42	65	50	157
Cherokee	0	14	0	14
Chester	9	9	12	30
Chesterfield	3	7	8	18
Clarendon	15	31	0	46
Colleton	4	10	10	24
Darlington	0	0	0	0
Dillon	7	12	6	25
Dorchester	0	0	0	0
Edgefield	2	4	4	10
Fairfield	10	19	12	41
Florence	39	39	43	121
Georgetown	32	26	0	58
Greenville	73	73	61	207
Greenwood	0	0	0	0
Hampton	5	8	1	14
Horry	0	0	0	0
Jasper	6	4	0	10
Kershaw	3	12	13	28
Lancaster	0	0	0	0
Laurens	17	16	9	42
Lee	5	10	13	28
Lexington	16	33	27	76
Marion	18	15	19	52
Marlboro	9	7	4	20
McCormick	2	1	1	4
Newberry	4	13	6	23
Oconee	0	17	0	17
Orangeburg	33	54	0	87
Pickens	19	36	8	63
Richland	34	58	35	127
Saluda	2	2	3	7
Spartanburg	33	80	6	119
Sumter	0	0	0	0
Union	1	7	3	11
Williamsburg	25	28	23	76
York	0	0	0	0
Total	530	815	400	1,745

CURRENT TOP 10 COUNTIES BY WAIVER ENROLLMENT



HCBS WAIVER UTILIZATION


Waiver Service	Total
Community Choices	1,714
HIV/AIDS	29
Mechanical Ventilator Dependent	2
Total	1,745

Sources: SCDHHS Medicaid Management Information System, CMS Monthly Full Enrollment Data File (Updated September 2017)

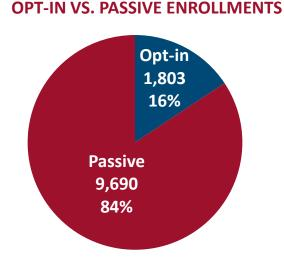
October 2017



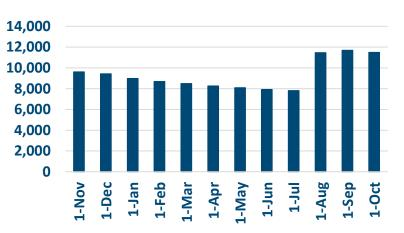
October 2017 Active Enrollments



Enrollment Breakdown by Source



TOTAL ENROLLMENT BY MONTH*



* 2017 Passive Enrollment begins August 1, 2017.

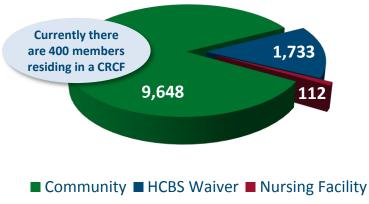
Nursing Facility Usage and Enrollee Demographics

Type of StayTotalNon-Custodial**270Custodial112Total382

NURSING FACILITY UTILIZATION

** Portions of this chart are self-reported MMP data.

ENROLLEE POPULATION BREAKDOWN



October Active Enrollments 11,493

September Active Enrollments 11,699

Monthly Enrollment Change -2%

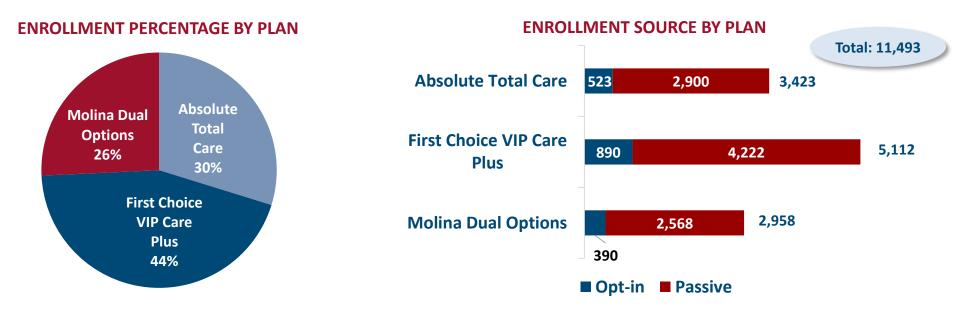
2017 Healthy Connections Prime Program Update Released Healthy Connections Prime has issued an update showcasing program activity and statistics through August 2017. In the program update, you can learn more about the program, current statistics on access to care, current member profile, and Comprehensive Assessment completion statistics. You can also learn more about core elements of the program including Healthy Connections Prime's goal for Better Care, Better Value, and Better Health and what Healthy Connections Prime is doing to achieve these goals. Click here to view or go to the Resources/News section on our website.

Sources: SCDHHS Medicaid Management Information System, CMS Monthly Full Enrollment Data File (Updated October 2017)

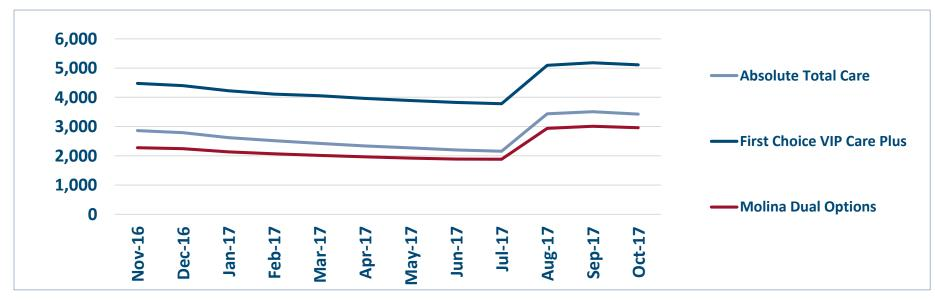
October 2017 Active Enrollments



Enrollment by Plan

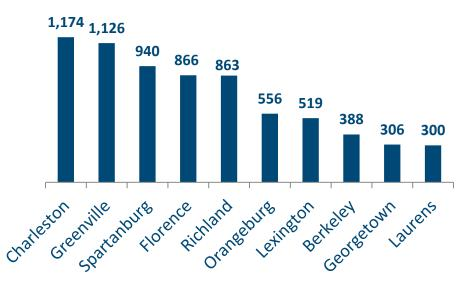


Monthly Enrollment By Plan

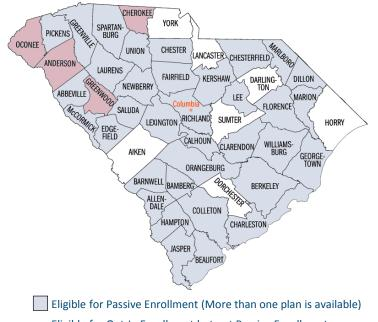


County	Absolute Total Care	First Choice VIP Care Plus	Molina Dual Options	County Total
Abbeville	30	70	15	115
Aiken	0	0	0	0
Allendale	7	25	20	52
Anderson	0	187	1	188
Bamberg	27	35	40	102
Barnwell	28	41	35	104
Beaufort	119	136	0	255
Berkeley	195	193	0	388
Calhoun	19	23	28	70
Charleston	406	418	350	1174
Cherokee	0	98	0	98
Chester	56	57	64	177
Chesterfield	93	88	78	259
Clarendon	86	114	0	200
Colleton	61	51	94	206
Darlington	0	0	0	0
Dillon	76	87	83	246
Dorchester	0	0	1	1
Edgefield	11	34	44	89
Fairfield	36	68	63	167
Florence	256	279	331	866
Georgetown	136	170	0	306
Greenville	332	412	382	1126
Greenwood	0	16	0	1120
Hampton	51	62	15	18
	0	0	0	0
Horry	44	35	0	79
Jasper Kershaw	44	111	108	266
	0	0	0	0
Lancaster			99	
Laurens	65	136		300
Lee	42	50	65	157
Lexington	105	191	223	519
McCormick	81	86	114	281
Marion	54	69	58	181
Marlboro	13	23	13	49
Newberry	36	60	53	149
Oconee	0	103	0	103
Orangeburg	266	290	0	556
Pickens	75	176	30	281
Richland	245	314	304	863
Saluda	19	27	28	74
Spartanburg	211	618	111	940
Sumter	0	0	0	0
Union	16	67	25	108
Williamsburg	79	92	83	254
York	0	0	0	0
Total	3,423	5,112	2,958	11,493

TOP 10 COUNTIES BY ENROLLMENT



HEALTHY CONNECTIONS PRIME COUNTY PARTICIPATION

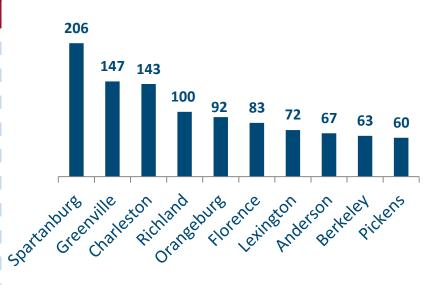


Eligible for Opt-In Enrollment but not Passive Enrollment (Only one plan is available)

Healthy Connections Prime is not yet available

County	Absolute Total Care	First Choice VIP Care Plus	Molina Dual Options	County Total
Abbeville	11	10	6	27
Aiken	0	0	0	0
Allendale	2	7	4	13
Anderson	14	30	23	67
Bamberg	2	6	1	9
Barnwell	2	10	2	14
Beaufort	23	25	9	57
Berkeley	20	29	14	63
Calhoun	0	4	2	6
Charleston	36	71	36	143
Cherokee	9	14	10	33
Chester	5	13	4	22
Chesterfield	8	11	7	26
Clarendon	10	18	7	35
Colleton	7	6	4	17
Darlington	0	0	0	0
Dillon	11	9	10	30
Dorchester	0	0	0	0
Edgefield	5	6	2	13
Fairfield	3	8	5	16
Florence	28	41	14	83
Georgetown	16	30	13	59
Greenville	45	67	35	147
Greenwood	2	1	1	4
Hampton	2	12	5	19
Horry	0	0	0	0
Jasper	4	4	3	11
Kershaw	19	12	5	36
Lancaster	0	0	0	0
Laurens	18	15	16	49
Lee	4	11	2	17
Lexington	27	32	13	72
Marion	8	20	6	34
Marlboro	9	8	1	18
McCormick	1	3	2	6
Newberry	7	8	4	19
Oconee	15	15	10	40
Orangeburg	23	51	18	92
Pickens	23	28	10	60
Richland	29	50	21	100
Saluda	4	2	2	8
Spartanburg	59	99	48	206
Sumter	0	0	0	0
Union	4	13	3	20
Williamsburg	11	21	10	42
York	0	0	0	42
Total	525	820	388	1,733

CURRENT TOP 10 COUNTIES BY WAIVER ENROLLMENT



HCBS WAIVER UTILIZATION

Waiver Service	Total
Community Choices	1,704
HIV/AIDS	27
Mechanical Ventilator Dependent	2
Total	1,733

November 2017



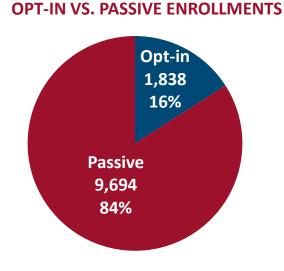
November 2017 Active Enrollments



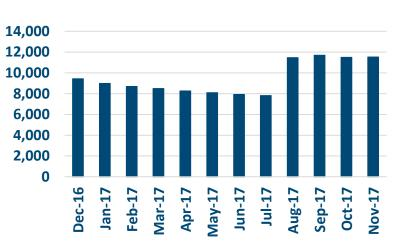
November Active

Enrollments

Enrollment Breakdown by Source



TOTAL ENROLLMENT BY MONTH*



* 2017 Passive Enrollment begins August 1, 2017.

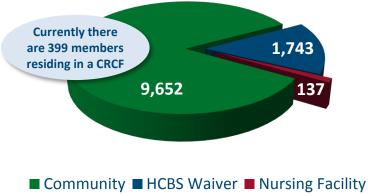
Nursing Facility Usage and Enrollee Demographics

Type of StayTotalNon-Custodial**89Custodial137Total226

NURSING FACILITY UTILIZATION

** Portions of this chart are self-reported MMP data.

ENROLLEE POPULATION BREAKDOWN





Monthly Enrollment Change 0%

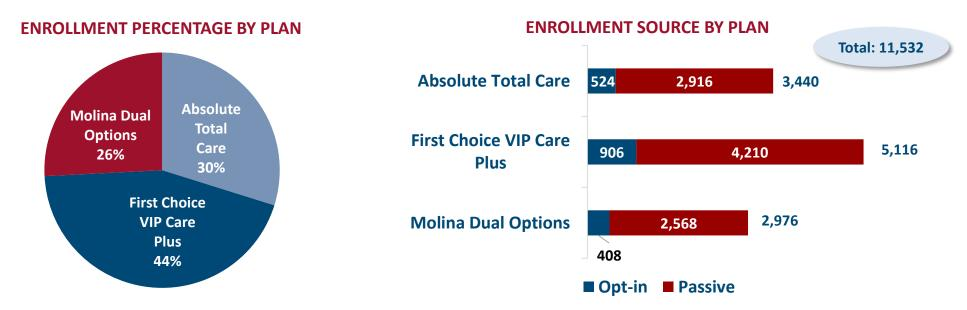
AARP Public Policy Institute Nov. 2017

The AARP Public Policy Institute has issued a brief, "Emerging Innovations in Managed Long-Term Services and Supports for Family Caregivers", that shares great examples of how progressive managed care plans, including South Carolina MMPs, are supporting family caregivers. <u>Click here for the link</u>!

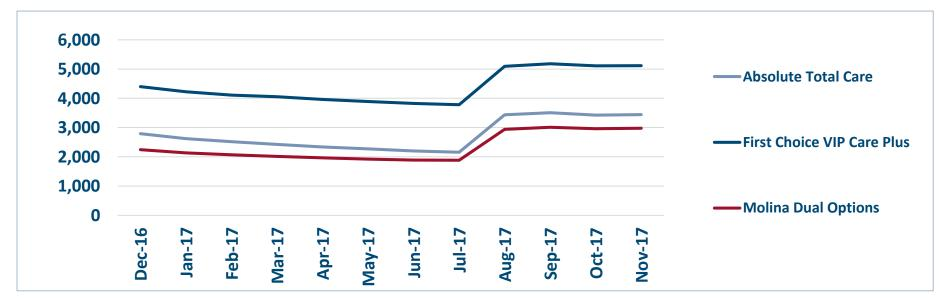
November 2017 Active Enrollments



Enrollment by Plan

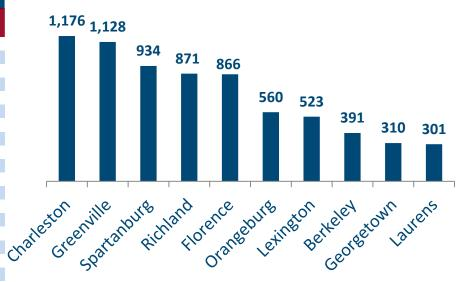


Monthly Enrollment By Plan

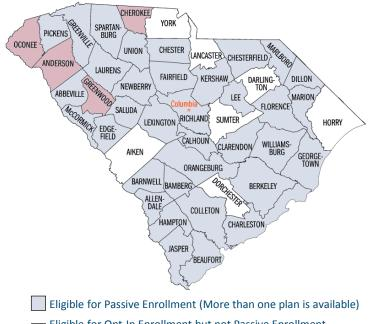


County	Absolute Total Care	First Choice VIP Care Plus	Molina Dual Options	County Total
Abbeville	31	68	14	113
Aiken	0	0	0	0
Allendale	9	26	23	58
Anderson	0	184	0	184
Bamberg	26	37	40	103
Barnwell	28	41	37	106
Beaufort	120	136	0	256
Berkeley	198	193	0	391
Calhoun	18	21	28	67
Charleston	407	420	349	1176
Cherokee	0	98	0	98
Chester	56	56	63	175
Chesterfield	91	89	79	259
Clarendon	89	111	0	200
Colleton	61	51	95	207
Darlington	0	0	0	0
Dillon	70	89	84	243
Dorchester	0	0	0	0
Edgefield	12	33	44	89
Fairfield	35	66	62	163
Florence	253	280	333	866
Georgetown	139	171	0	310
Greenville	337	406	385	1128
Greenwood	0	15	0	15
Hampton	53	60	16	129
Horry	0	0	2	2
Jasper	42	36	0	78
Kershaw	49	116	107	272
Lancaster	0	0	0	0
Laurens	68	132	101	301
Lee	43	48	67	158
Lexington	111	187	225	523
McCormick	85	88	114	287
Marion	55	71	57	183
Marlboro	11	24	14	49
Newberry	33	62	53	148
Oconee	0	101	0	101
Orangeburg	267	293	0	560
Pickens	80	177	32	289
Richland	251	317	303	871
Saluda	19	27	29	75
Spartanburg	198	622	114	934
Sumter	0	0	0	0
Union	19	68	23	110
Williamsburg	76	96	83	255
York	0	0	0	0
Total	3,440	5,116	2,976	11,532

TOP 10 COUNTIES BY ENROLLMENT



HEALTHY CONNECTIONS PRIME COUNTY PARTICIPATION

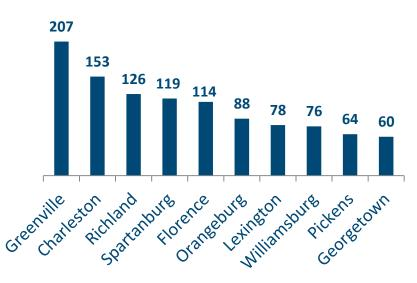


Eligible for Opt-In Enrollment but not Passive Enrollment (Only one plan is available)

Healthy Connections Prime is not yet available

County	Absolute Total Care	First Choice VIP	Molina Dual Options	County Total
		Care Plus		
Abbeville	6	15	2	23
Aiken	0	0	0	0
Allendale	0	5	6	11
Anderson	0	39	0	39
Bamberg	8	7	4	19
Barnwell	7	3	3	13
Beaufort	10	16	0	26
Berkeley	24	28	0	52
Calhoun	3	2	4	9
Charleston	41	62	50	153
Cherokee	0	16	0	16
Chester	7	8	13	28
Chesterfield	4	7	8	19
Clarendon	16	26	0	42
Colleton	3	10	12	25
Darlington	0	0	0	0
Dillon	6	14	8	28
Dorchester	0	0	0	0
Edgefield	2	4	2	8
Fairfield	9	17	11	37
Florence	37	37	40	114
Georgetown	33	27	0	60
Greenville	72	74	61	207
Greenwood	0	1	0	1
Hampton	6	8	1	15
Horry	0	0	0	0
Jasper	6	5	0	11
Kershaw	3	13	11	27
Lancaster	0	0	0	0
Laurens	17	15	9	41
Lee	4	10	12	26
Lexington	16	32	30	78
Marion	20	14	20	54
Marlboro	8	8	4	20
McCormick	2	1	1	4
Newberry	5	15	4	24
Oconee	0	17	0	17
Orangeburg	33	55	0	88
Pickens	19	37	8	64
Richland	31	60	35	126
Saluda	2	2	4	8
Spartanburg	32	81	6	119
Sumter	0	0	0	0
Union	3	10	2	15
Williamsburg	26	30	20	76
York	0	0	0	0
Total	521	831	391	1,743





HCBS WAIVER UTILIZATION

Waiver Service	Total
Community Choices	1,713
HIV/AIDS	28
Mechanical Ventilator Dependent	2
Total	1,743

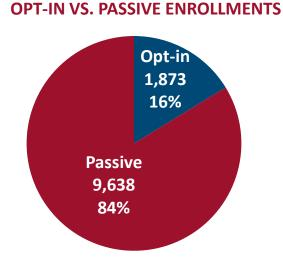
December 2017



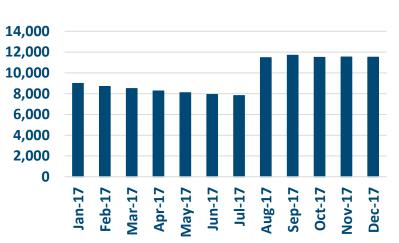
December 2017 Active Enrollments



Enrollment Breakdown by Source



TOTAL ENROLLMENT BY MONTH*



11,511 November Active Enrollments

11,532


December Active

Enrollments

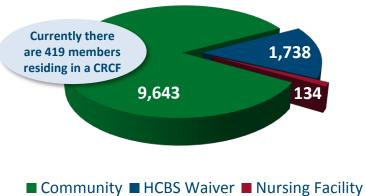
Monthly Enrollment Change 0%

* 2017 Passive Enrollment begins August 1, 2017.

Nursing Facility Usage and Enrollee Demographics



** Portions of this chart are self-reported MMP data.



ENROLLEE POPULATION BREAKDOWN

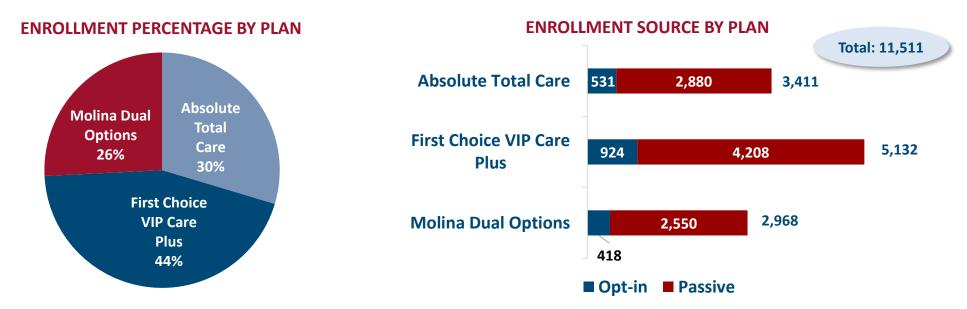
"Healthy Connections Prime recently released a onepage flyer for members and their families describing the care coordination services available to every member. Please visit <u>this link</u> to learn more."

Sources: SCDHHS Medicaid Management Information System, CMS Monthly Full Enrollment Data File (Updated December 2017)

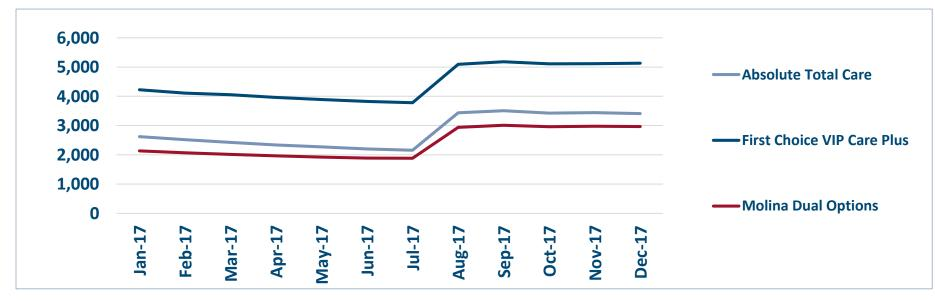
December 2017 Active Enrollments



Enrollment by Plan

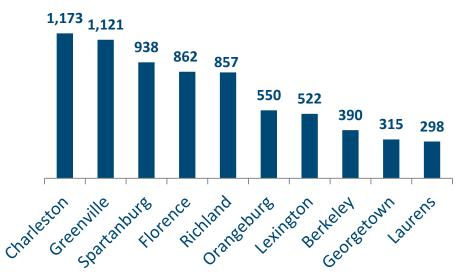


Monthly Enrollment By Plan

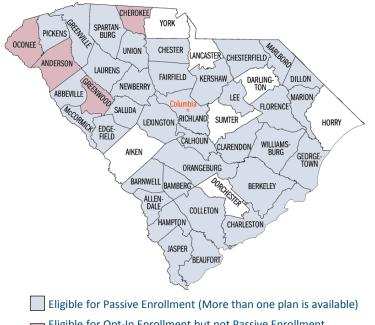


County	Absolute Total Care	First Choice VIP Care Plus	Molina Dual Options	County Total	
Abbeville	31	72	15	118	
Aiken	0	0	0	0	
Allendale	8	25	23	56	
Anderson	0	183	0	183	
Bamberg	26	36	39	101	
Barnwell	30	41	38	109	
Beaufort	115	137	0	252	
Berkeley	197	193	0	390	
Calhoun	19	21	28	68	
Charleston	406	423	344	1173	
Cherokee	0	98	0	98	
Chester	57	56	63	176	
Chesterfield	92	91	80	263	
Clarendon	90	114	0	204	
Colleton	59	50	96	205	
Darlington	0	0	0	0	
Dillon	70	83	83	236	
Dorchester	0	0	0	0	
Edgefield	14	34	43	91	
Fairfield	35	66	60	161	
Florence	257	278	327	862	
Georgetown	138	177	0	315	
Greenville	332	402	387	1121	
Greenwood	0	17	0	17	
Hampton	52	60	19	131	
Horry	0	0	0	0	
Jasper	45	36	0	81	
Kershaw	49	117	106	272	
Lancaster	0	0	0	0	
Laurens	66	133	99	298	
Lee	39	49	71	159	
Lee Lexington	112	189	221	522	
McCormick	85	89	117	291	
Marion	50	67	58	175	
Marlboro	11	25	14	50	
Newberry	31	65	56	152	
Newberry Oconee	0	100	0	152	
	-		0		
Orangeburg Pickens	260	290	29	550	
	81	181		291	
Richland	244	312	301	857	
Saluda	21	29	30	80	
Spartanburg	193	629	116	938	
Sumter	0	0	0	0	
Union	20	70	22	112	
Williamsburg	76	94	83	253	
York	0	0	0	0	
Total	3,411	5,132	2,968	11,511	

TOP 10 COUNTIES BY ENROLLMENT



HEALTHY CONNECTIONS PRIME COUNTY PARTICIPATION

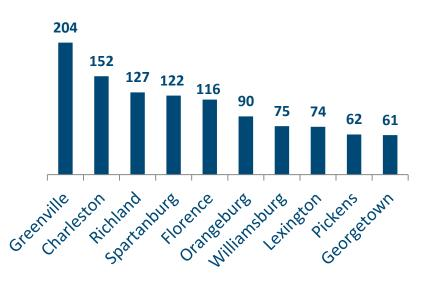


Eligible for Opt-In Enrollment but not Passive Enrollment (Only one plan is available)

Healthy Connections Prime is not yet available

County	Absolute Total Care	First Choice VIP Care Plus	Molina Dual Options	County Total
Abbeville	6	16	3	25
Aiken	0	0	0	0
Allendale	0	5	6	11
Anderson	0	42	0	42
Bamberg	7	7	4	18
Barnwell	7	4	4	15
Beaufort	9	16	0	25
Berkeley	24	27	0	51
Calhoun	3	2	4	9
Charleston	42	63	47	152
Cherokee	0	16	0	16
Chester	7	9	12	28
Chesterfield	4	7	8	19
Clarendon	17	25	0	42
Colleton	4	8	11	23
Darlington	0	0	0	0
Dillon	6	12	9	27
Dorchester	0	0	0	0
Edgefield	2	4	3	9
Fairfield	9	17	10	36
Florence	37	38	41	116
Georgetown	33	28	0	61
Greenville	72	73	59	204
Greenwood	0	2	0	2
Hampton	5	8	2	15
Horry	0	0	0	0
Jasper	7	5	0	12
Kershaw	2	13	11	26
Lancaster	0	0	0	0
Laurens	17	15	6	38
Lee	4	10	12	26
Lexington	14	32	28	74
Marion	18	14	22	54
Marlboro	6	7	4	17
McCormick	2	1	1	4
Newberry	5	15	4	24
Oconee	0	17	0	17
Orangeburg	34	56	0	90
Pickens	20	36	6	62
Richland	32	59	36	127
Saluda	2	2	4	8
Spartanburg	33	83	6	122
Sumter	0	0	0	0
Union	3	11	2	16
Williamsburg	26	29	20	75
York	0	0	0	0
Total	519	834	385	1,738





HCBS WAIVER UTILIZATION

Waiver Service	Total
Community Choices	1,706
HIV/AIDS	30
Mechanical Ventilator Dependent	2
Total	1,738