IMPROVING ORAL HEALTH IN PEDIATRIC PRIMARY CARE

Ranya Chakra, MD FAAP

General Pediatrician

Atrium Health Levine Children's Rock Hill Pediatrics

Rock Hill, SC

DISCLAIMER

This project is supported by the Health Resources and Services Administration (HRSA) of the U.S. Department of Health and Human Services (HHS) as part of an award totaling \$1,945,681 with zero percentage financed with non-governmental sources. The contents are those of the author(s) and do not necessarily represent the official views of, nor an endorsement, by HRSA, HHS, or the U.S. Government. For more information, please visit HRSA.gov.

BACKGROUND

- Dental caries is the most common chronic disease of childhood in the United States.
- Fluoride administration has been effective in the prevention of caries.
- Many children do not receive dental care at young ages, so pediatricians have a unique opportunity to participate in the primary prevention of dental caries.
- The US Preventative Services Task Force, American Academy of Pediatrics, and American Academy of Pediatric Dentistry recommend that primary care clinicians apply fluoride varnish to primary teeth of all infants and children starting at the age of primary tooth eruption.







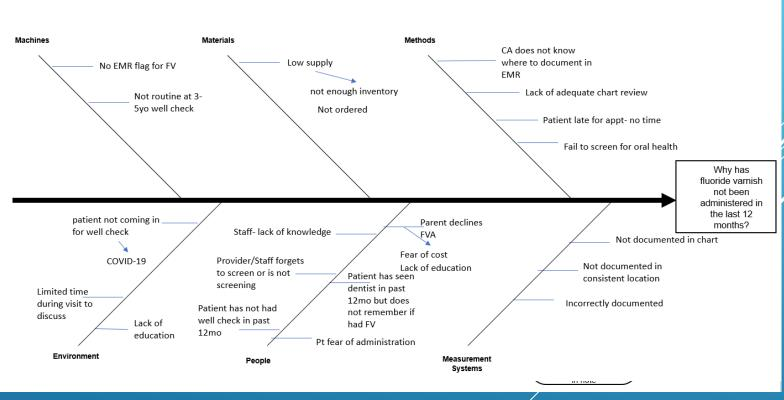
PROJECT AIM

- Project aim is to improve oral health amongst our pediatric patients aged 1-5 years old in the primary care setting.
- Improve fluoride varnish administration at well child visits



PROJECT DESIGN/METHODS

- > About the Practice
- Current Process: Fluoride varnish routinely ordered at the 12 month and 24 month well child checks.
- Using Lean Six Sigma method a defect was defined as any patient 1-5 years old who should get fluoride varnish administered at a well check but does not.
- A process flowchart was created to map the current process of fluoride varnish administration in our clinic
- A fishbone diagram was created to determine which factors impact fluoride varnish administration during well checks

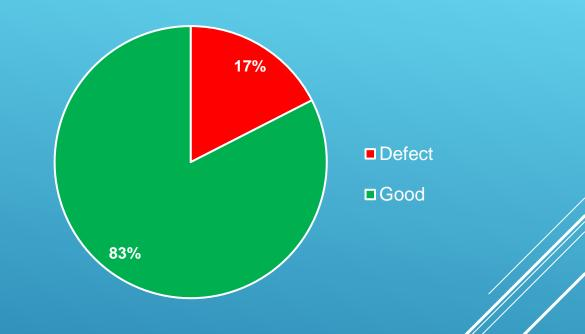


"What X-Factors may be impacting Y (Fluoride Varnish Administration)?"

RESULTS

- Baseline Data measured through review of 223 charts from well check visits from March 10, 2022 though May 31, 2022.
- Our goal is to increase the percentage of patients 1-5 years of age receiving Fluoride Varnish from 83% to > 93% by September 1.

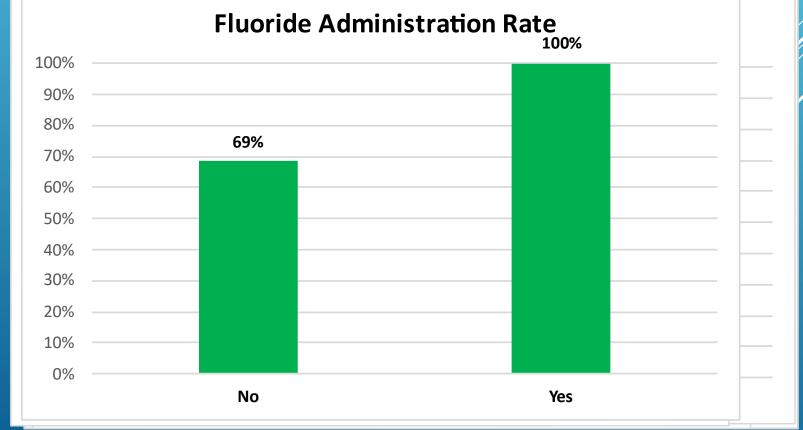
Fluoride Varnish Administered? 3/9 - 5/31/22 (n=223)



	А	В	C D	E	F	G	н	1	J	К	L	М	Ν	0	Р
1 Pa	tient ID	Date of Visit A	ge Sex	Race	Insurance	Provider	Clinical assistant	Office	Well check in past 12 mo?	Dental Home?	Dental visit in past 12 mo	Fluoride varnish in past 12mo	Discussion on oral health?	Recognized need by provider?	Fluoride Varnish administered?
2	1	3/10/2022	4 F	White- Hispanic	Medicaid	Edwards	Chia	RH	yes	no	no	no	yes	yes	yes
3	2	3/10/2022 1	.25 F	White	BCBS	Edwards	Chia	RH	yes	no	no	yes	yes	no	no
4	3	3/10/2022	3 M	White	Tricare	Edwards	Chia	RH	yes	yes	yes	yes	yes	no	no
5	4	3/11/2022 1	.25 F	Black	BCBS	Edwards	Lynette	RH	yes	no	no	yes	yes	no	no
6	5	3/11/2022	3 F	White	Medicaid	Edwards	Lynette	RH	yes	yes	yes	yes	yes	no	no
7	6	3/11/2022	1.5 F	Black	Medicaid	Edwards	Lynette	RH	yes	yes	yes	yes	yes	no	no
8	7	3/11/2022 1	.25 F	White	BCBS	Edwards	Lynette	RH	yes	no	no	yes	yes	no	no
9	8	3/11/2022	1.5 M	Black	Medcost	Edwards	Lynette	RH	yes	yes	yes	yes	yes	no	no
10	9	3/15/2022	1.5 F	White	BCBS	Grace	Melinda	FM	yes	no	no	yes	yes	no	no
11	10	3/15/2022	1 F	White	Medicaid	Grace	Melinda	FM	yes	No	No	No	Yes	yes	no
12	11	3/16/2022	3 F	White	BCBS	Grace	Theresa	FM	yes	Yes	Yes	Yes	Yes	no	no
13	12	3/16/2022 1	.25 F	White	BCBS	Grace	Theresa	FM	yes	no	No	Yes	Yes	no	no
14	13	3/16/2022	3 M	White	BCBS	Grace	Theresa	FM	yes	no	no	yes	yes	yes	yes
15	14	3/16/2022	2 F	White	BCBS	Grace	Theresa	FM	yes	no	no	yes	yes	yes	yes

SIGNIFICANT FACTORS CONTRIBUTING TO MISSED OPPORTUNITIES FOR FLUORIDE VARNISH ADMINISTRATION AT WELL CHILD VISITS

- Currently analyzing potential factors contributing to missed opportunities to administer fluoride varnish in clinic.
 - Gender
 - Patient Race
 - > Well check in past 12 months
 - Dental Home
 - > Dental Visit in past 12 months



DISCUSSION/NEXT STEPS

- Continue to work through Lean Six Sigma DMAIC cycle:
 - Improve Step
 - Potential Solutions
 - Reach Out and Read Oral Health Initiative to Start Winter/Spring 2023
 - Built in EMR oral health assessment tool
 - Control Step
 - Adjust current processes to improve fluoride varnish administration at well child visits.
 - > Improve oral health in our community.



REACH OUT AND READ ORAL HEALTH INITIATIVE



Program to start January 2023

EMR ORAL HEALTH RISK ASSESSMENT TOOL

Pediatrics Oral Health Risk Assessment Screening	± ↓		
🖁 Responsible More 👻 🗌 Show Row Info 🗹 Show Last Filed Value 🗌 Show Detai			
Oral Health Risk Assessment Screen Teeth Present?	Question	(Proxy)	
Yes No 🖼 💌 🗅	Teeth Present?	Yes	
Dental Home Established Yes No 🖷 🕴 💌 🗅	Topical Flouride applied within the last 3-6 months?	No !	
Topical Flouride applied within the last 3-6 months?	Do you have well water?	No	
Yes No ? T D Do you have well water?	Do you exclusively use bottled water in your child's formula or for drinking?	No	
Yes No V D Do you exclusively use bottled water in your child's formula or for drinking?	Dental Home Established	Yes	
Yes No ! 🖲	Previous Vext		

REFERENCES

- Clark, M., & Slayton, R. (2000). AAP Section on Oral Health. Fluoride Use in Caries Prevention in the Primary Care Setting. Pediatrics, 146(6), :e2020034637.
- Fleming E, A. J. (2018). Prevalence of total and untreated dental caries among youth: United States, 2015-2016. NCHS Data Brief no 307.
- Dye BA, L. X.-E. (2012). Oral heal disparities as determined by selected health people 2020 oral health objectives for the United States, 2009-2010. NCHS Data Brief, 104, 1-8.
- Chou R, P. M. (2021). Screening and Interventions to Prevent Dental Caries in Children Younger Than Age Five Years: A Systematic Review for the U.S. Preventive Services Task Force [Internet]. Retrieved June 2022, from NCBI: https://www.cdc.gov/nchs/products/databriefs/db307.htm
- Force, U. P. (2021, December 7). Screening and Interventions to Prevent Dental Caries in Children Younger Than 5 Years US Preventive Services Task Force Recommendation Statement. JAMA, 326(21).